Being Born and Starting School in Manitoba: The Families First Screening (FFS) and the Early Development Instrument (EDI)





Presentation Overview

- Part I: Being Born in Manitoba:
 The Families First Screening (FFS)
- Part II: Starting School in Manitoba: The Early Development Instrument (EDI)
- Part III: Implications for Policy and Practice



PART I:



Being Born in Manitoba: The Families First Screening (FFS)



What is the Families First Screening?

- Healthy Child Manitoba Office (HCMO) partnership with Regional Health Authorities (RHAs) to screen all families with newborns for risk factors associated with poor child outcomes (est. 1999, revised 2003)
- Public Health Nurses (PHNs) collect information on 39
 risk factors, including congenital anomalies, birth
 weight, multiple births, alcohol use and smoking during
 pregnancy, mother's age, education, marital status,
 mental health, and family social isolation
- Population-level data not available from other sources

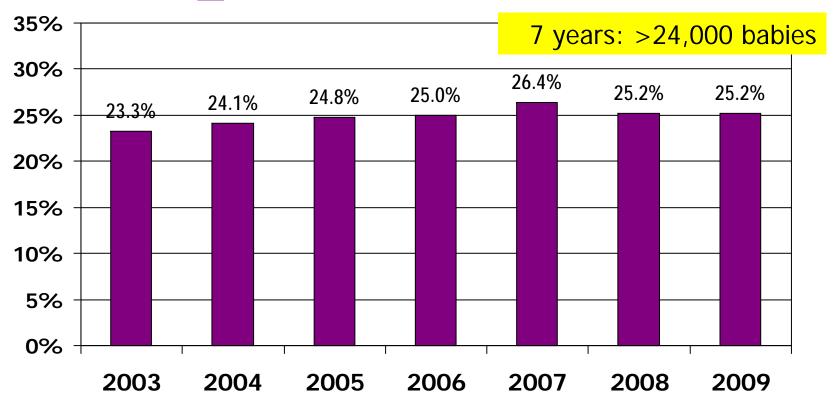


What is the Families First Screening?

- Two-fold purpose: Public health intervention and population risk monitoring for policy development
- Recent evidence indicates good sensitivity (77%) and specificity (83%) in predicting later involvement with child welfare agencies (Brownell et al., 2007)
- On average, 12,174 Families First Screenings are completed each year (95% of all postpartum referrals and 83% of all births) in Manitoba
- The following slides use 2003-2009 FFS data (note: 2003 FFS results: these are our 2008 EDI children)



Children's Vulnerability at <u>Birth</u> in Manitoba: Prevalence of **>** 3 Risk Factors in Manitoba, 2003-2009



Source: 2003-2009 Families First Screening results

Note: Shorter bars are better



Shared Destiny:

Our Aboriginal Children and the Future of Manitoba

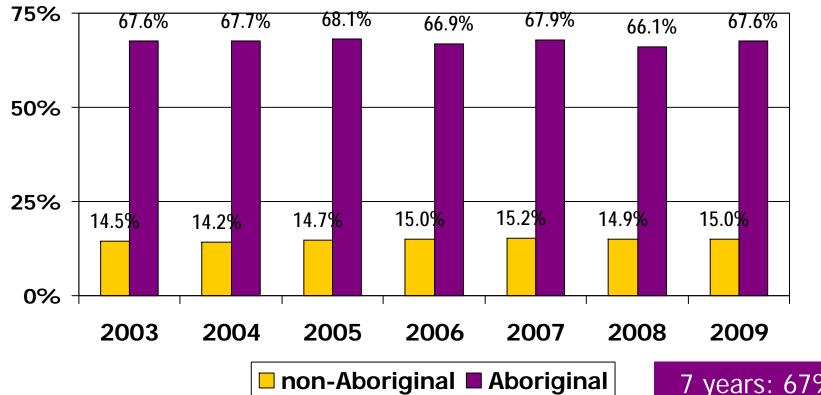


"Manitoba cannot prosper if Aboriginal people do not prosper."

-Honourable Oscar Lathlin, Minister of Aboriginal and Northern Affairs (1947-2008)



Prevalence of Vulnerable Children at Birth (> 3 Risk Factors) in Manitoba, 2003-2009



Source: 2003-2009 Families First Screening results

Note: Shorter bars are better

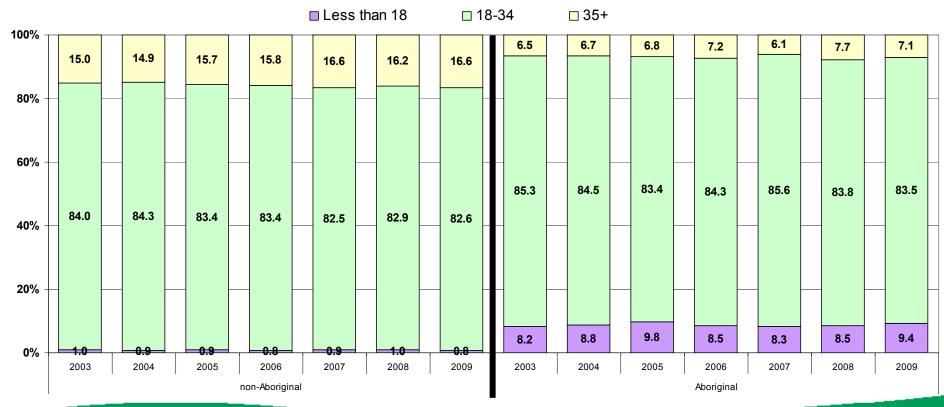
7 years: 67% = 8433 babies





Maternal Age: Non-Aboriginal Births and Aboriginal Births, 2003-2009

Mother's age group by Aboriginal birth





Top 10 FFS Risk Factors (2003-2009)

Non-Aboriginal: (15%)

- 1. Assisted birth (14%) ↑
- 2. Mom < HS (14%) ↓
- 3. HBW birth (13%) ↓
- 4. Mom smoking preg (12%) ↓

- 7. Financial difficulties (8%) ↓ 7. Mom CA history (22%) --
- 8. Premature birth (7%) ↓
- 9. Lone parent $(6\%) \downarrow$
- 10. Social isolation (5%) ↑

Aboriginal: (67%)

- 1. Financial difficulties (60%) ↓
- 2. Mom < HS (57%) \downarrow
- 3. Mom smoking preg (56%) ↓
- 4. Lone parent (40%) ↓
- **5.** Mom depression (11%) ↑ 5. Mom alcohol preg (30%) --
- 6. Mom alcohol preg (10%) -- 6. Mom teen 1st birth (27%) ↑

 - 8. Mom depression (21%) ↑
 - 9. Existing CFS file (20%) --
 - 10. HBW birth (19%) ↓



PART II:



Starting School in Manitoba: The Early Development Instrument (EDI)



The Early Development Instrument (EDI)

- A population-based, community-level measure of early childhood development (ECD) and school readiness
- Kindergarten teachers from Manitoba's School Divisions complete the EDI on all Kindergarten-aged children (about 20 min per child)

What does the EDI measure?

- Children's "readiness for school" across
 5 different areas of child development:
 - Physical Health and Well-Being
 - Social Competence
 - Emotional Maturity
 - Language and Cognitive Development
 - Communication Skills and General Knowledge



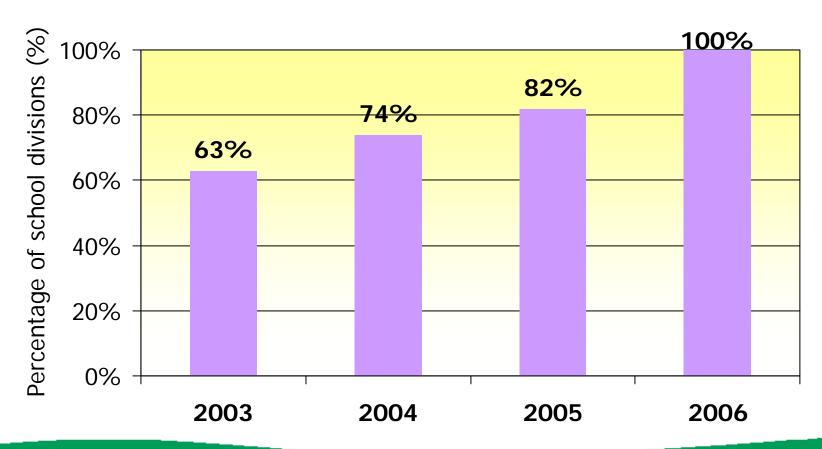


History of the EDI in Manitoba (1998-present)

- 1998: presentations by Dr. Fraser Mustard and Dr. Dan Offord
- 1999: Understanding the Early Years (UEY) in Winnipeg School Division
- 2000: UEY in South Eastman region
- September 2001: HCCC decision for province-wide, voluntary phase-in of EDI in Manitoba, funded and coordinated by the Healthy Child Manitoba Office (HCMO), Government of Manitoba
- May 2002: Dr. Dan Offord formally launches EDI in Manitoba
- October 2002: Dr. Magdalena Janus trains first school divisions in EDI
- February 2003: First school divisions implement the EDI in Manitoba



Implementation of the EDI in Manitoba: Percentage of School Divisions, 2003-2006





Using the EDI in Manitoba

- 1. Measuring progress in ECD
- 2. Understanding progress and identifying priorities in ECD
- 3. Influencing communities
- 4. Influencing public policy
- 5. Evaluating population-level effects of ECD investments



How Many Manitoba Children Were Very Ready* to Start School in 2009?

About 3 in 5 of all children (63%, up from 62%)

About 4 in 6 of non-Aboriginal children (67%, up from 66%) and nearly 3 in 6 Aboriginal children (46%)

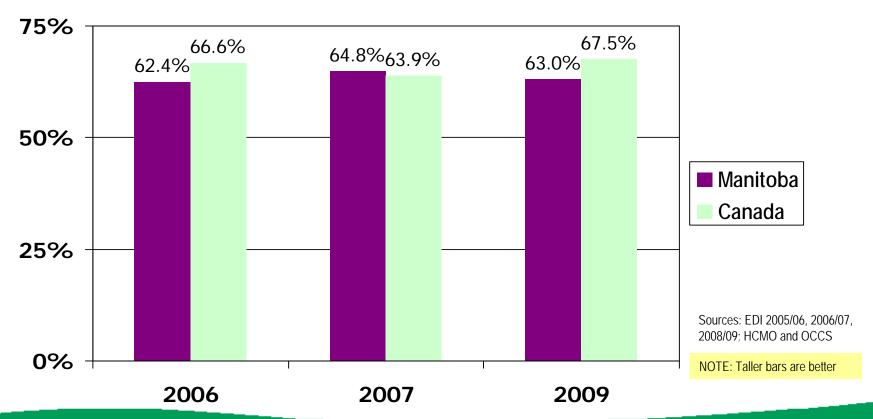
Over 2 in 3 girls (71%, up from 67%) and 1 in 2 boys (55%, up from 51%)

* top 30% in one or more EDI domains



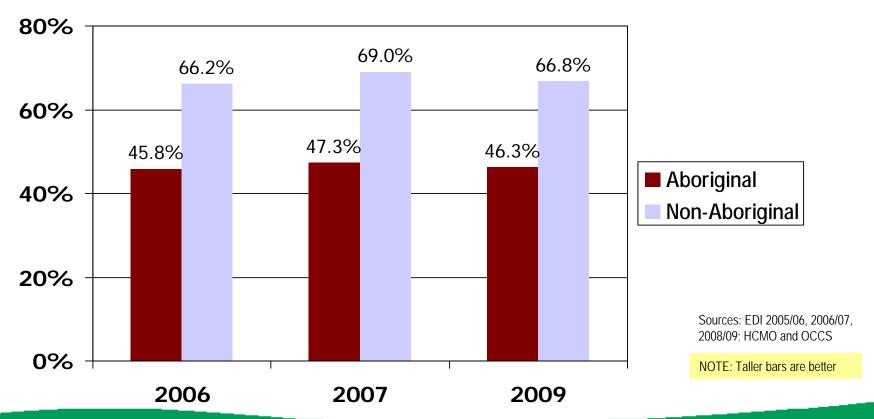
Kindergarten Children's Success Over Time:

<u>Very Ready for School in One or More Areas of Early Development, Manitoba and Canada, 2006-2009</u>





Kindergarten Children's Success Over Time: <u>Very Ready for School in One or More Areas of Early Development, Manitoba, 2006-2009</u>





How Many Manitoba Children Were Not Ready* to Start School in 2009?

About 1 in 4 of all children (29%, up from 28%)

About 1 in 4 of non-Aboriginal children (25%, up from 24%) and nearly 2 in 4 Aboriginal children (45%)

About 1 in 5 girls (22%, up from 19%) and 1 in 3 boys (37%, up from 32%)

... language improving (11%: lowest ever), but emotional worsening (13%: highest ever)

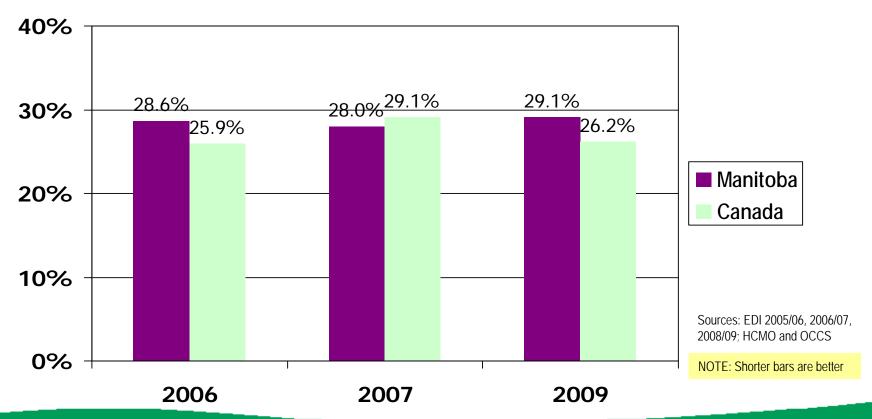
* bottom 10% in one or more EDI domains



Kindergarten Children's Vulnerability Over Time:

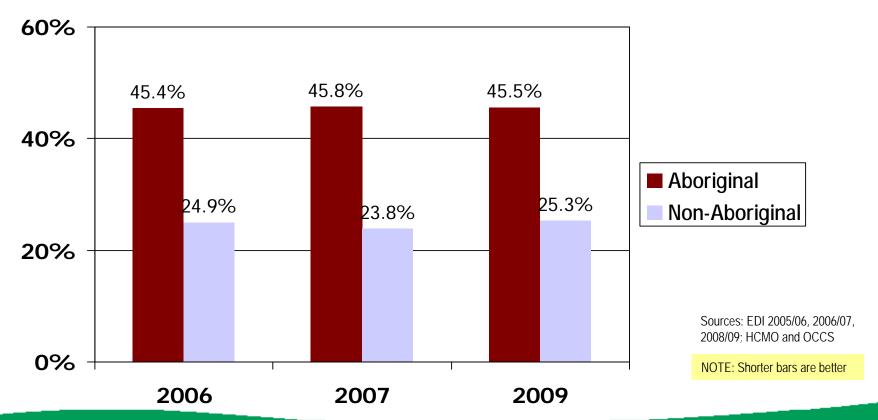
<u>Not</u> Ready for School in One or More Areas of Early

Development, Manitoba and Canada, 2006-2009



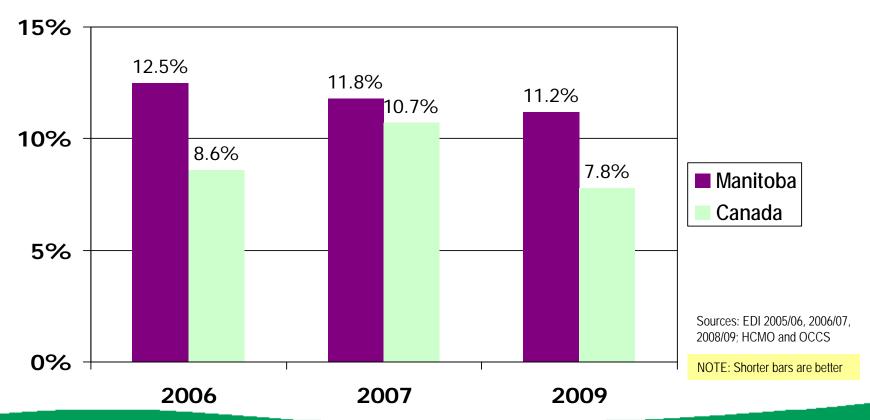


Kindergarten Children's Vulnerability Over Time: Not Ready for School in One or More Areas of Early Development, Manitoba, 2006-2009



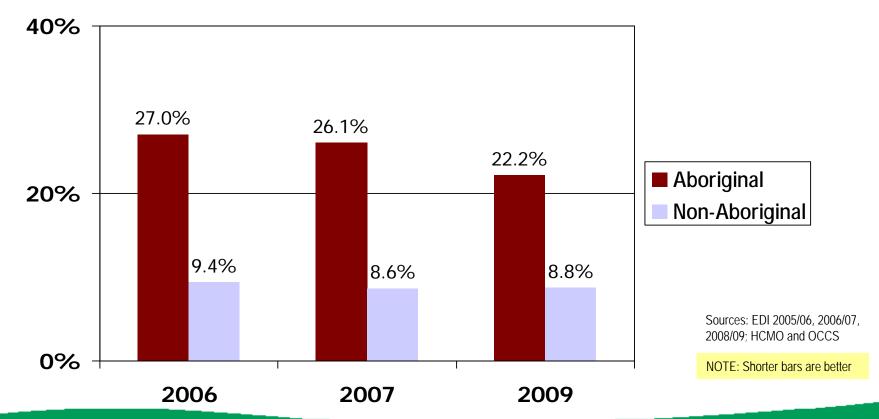


Kindergarten Children's Vulnerability Over Time: Not Ready for School in Language and Cognitive Development, Manitoba and Canada, 2006-2009





Kindergarten Children's Vulnerability Over Time: Not Ready for School in Language and Cognitive Development, Manitoba, 2006-2009





PART III:

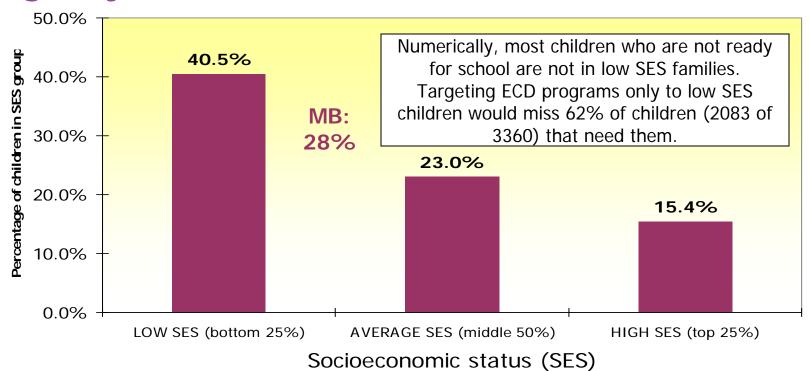


Implications for Policy and Practice





Inequalities in Vulnerability: SES and Children Not Ready to Learn in School – (age 5 years), Manitoba, 2006



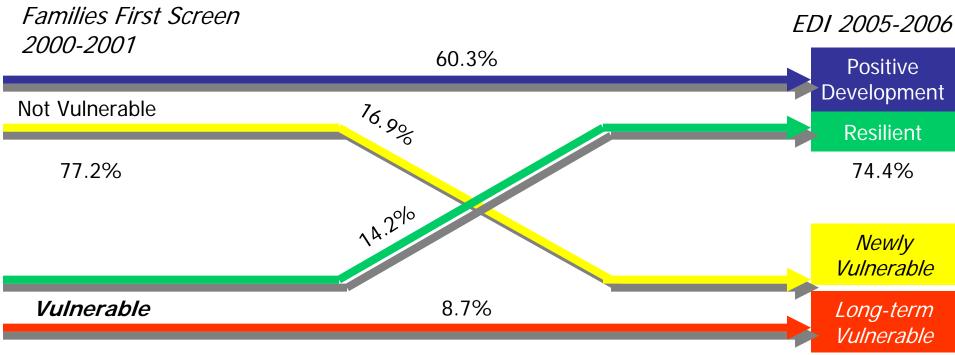
Source: EDI Parent Survey 2006 and 2006 EDI results

NOTE: SES is a composite of household income and parental education. Low SES generally represents household income less than \$20,000 per year and parental education less than high school.



Growing Up in Manitoba: Vulnerability is Not Permanent





National Child Day Forum 2010 - Pre-Conference Seminar: Moving Child Health Data into Practice November 15, 2010 - Winnipeg, Manitoba

22.8%



25.6%

Toward a Best Policy Mix for Manitoba's Children

Policy goals = flattening socioeconomic gradients and improving trajectories over time

Promoting positive development (universal)

Building resilience (targeted)

Preventing new vulnerability (targeted)

Helping long-term vulnerability (clinical)

= "best policy mix" for children and families



Policy Implications for Manitoba

- Children represented in 2006, 2007, 2009 EDI results were <u>born in 2000, 2001, and 2003</u>: Results reflect our investments in these children (prenatal to school entry): with some exceptions (Family Choices Early Learning and Child Care, Triple P, overall investment in ECD in Manitoba has not grown dramatically
- Using 2006 EDI results as a <u>provincial baseline</u> for measuring Manitoba's progress for its children, we have more work to do: 2009 results highest vulnerability (economic impact?)
- <u>Significant</u> proportions and numbers of Manitoba children continue to be <u>vulnerable</u> ("not ready") when starting school: increasing population reach is imperative for improving outcomes at a population level
- Success story: improved language and cognitive development (both literacy and numeracy)
- Warning signs: worsening emotional maturity (prosocial and helping behaviour)
- Persisting inequalities: boys vs. girls, Aboriginal vs. non-Aboriginal



Investing in Early Childhood Development: The Economic Imperative

Leading economists have shown the importance of ECD to our province and country's
economic future. Knowledge is the engine of the 21st century economy. Better brains and
innovative ideas fuel economic growth, create jobs, increase wealth, and secure our
financial future.

"The real question is how to use the available funds wisely. The best evidence supports the policy prescription:

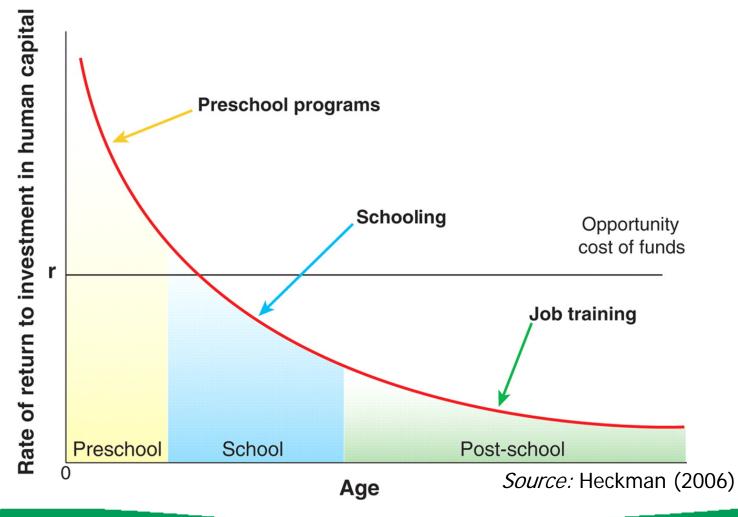
Invest in the very young."

James J. Heckman, PhD 2000 Nobel Laureate in Economic Sciences





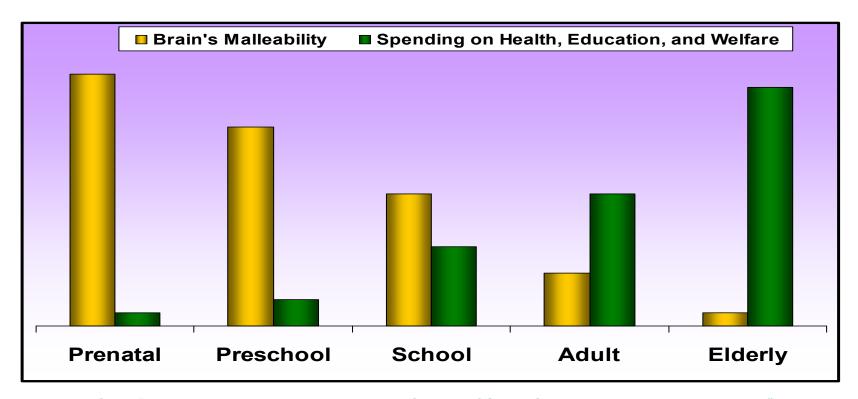
Rates of return to human capital investment





Opportunity Lost. . .

Addressing the Mismatch Between Opportunity & Investment



Adapted from: "How Nurture Becomes Nature: The Influence of Social Structures on Brain Development" Bruce Perry, Baylor College of Medicine, Houston, Texas.



The Cost of Second Chances

"[We are] a second chance society. Our educational policy is based on a fundamental optimism about the possibility of human change. The dynamics of skill formation reveal that later compensation for deficient early family environments is very costly. If society waits too long to compensate, it is economically inefficient to invest in the skills of the disadvantaged. A serious trade-off exists between equity and efficiency for adolescent and young adult skill policies. There is no such trade-off for policies targeted toward disadvantaged young children."

James J. Heckman, PhD 2000 Nobel Laureate in Economic Sciences

Source: Heckman (2006, p. 1901)



Conclusions and a Call to Action

- Our success in ECD is an indicator of the success of our society and democracy: equality of opportunity, fairness and justice, and social responsibility
- Our success in ECD is also a forecast of our social and economic future and is the best economic investment



Thank You


Dr. Rob Santos

Scientific Director
Healthy Child Manitoba Office
Senior Policy Advisor
Healthy Child Committee of Cabinet
Senior Advisor to the Deputy Minister of
Healthy Living, Youth and Seniors
Government of Manitoba

Research Scientist
Manitoba Centre for Health Policy
Assistant Professor
Department of Community Health Sciences
Faculty of Medicine
University of Manitoba

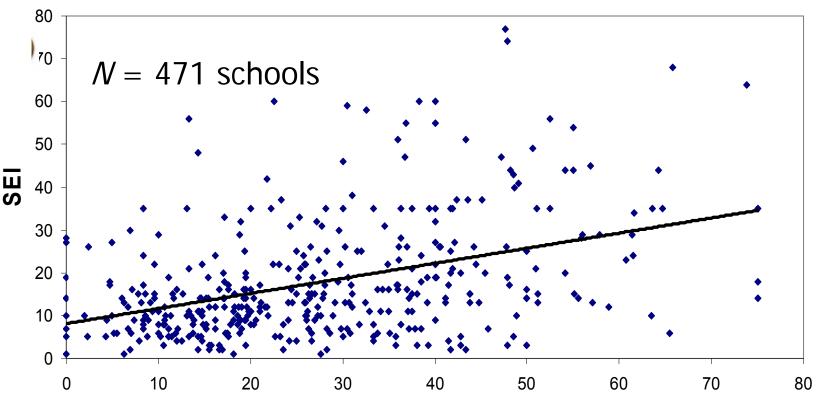
Rob.Santos@gov.mb.ca www.gov.mb.ca/healthychild www.umanitoba.ca





Manitoba 📆

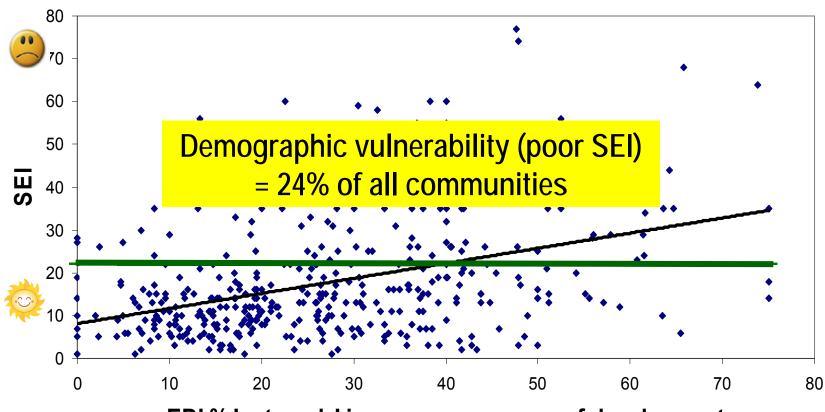
Demographic vs. Developmental Vulnerability: School-Level Socio-Economic Index (SEI) and EDI, 2006



EDI % 'not ready' in one or more areas of development

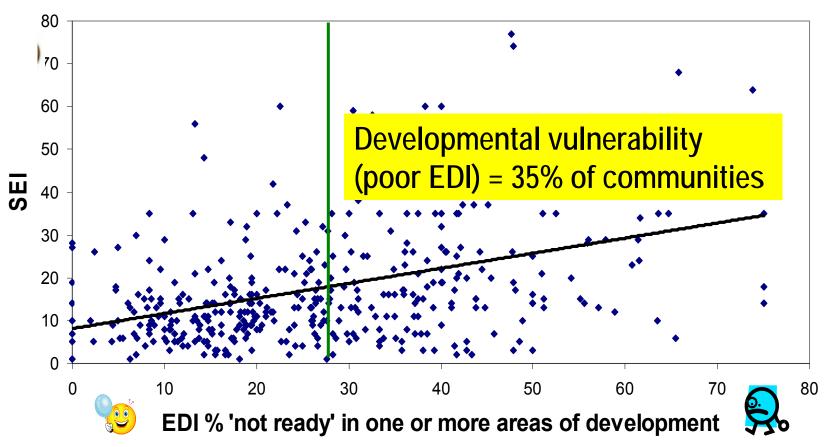


Demographic vs. Developmental Vulnerability: School-Level Socio-Economic Index (SEI) and EDI, 2006

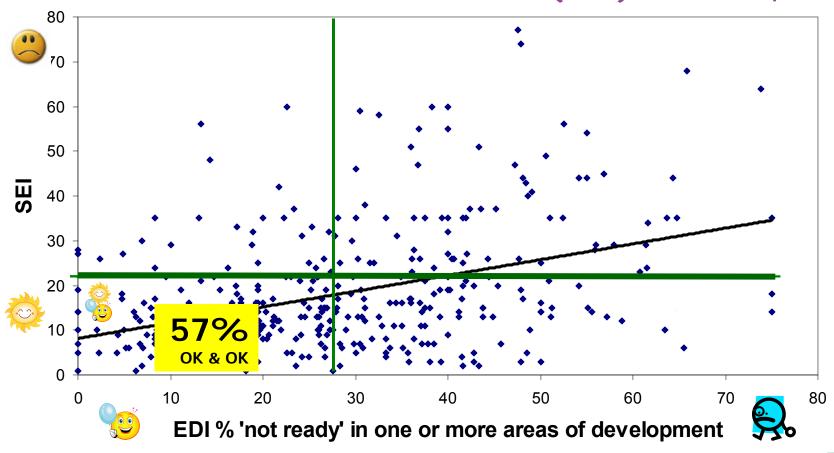


EDI % 'not ready' in one or more areas of development

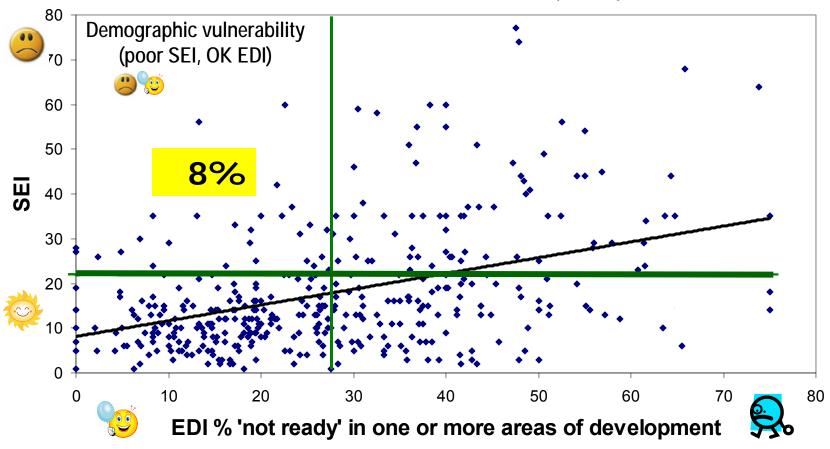




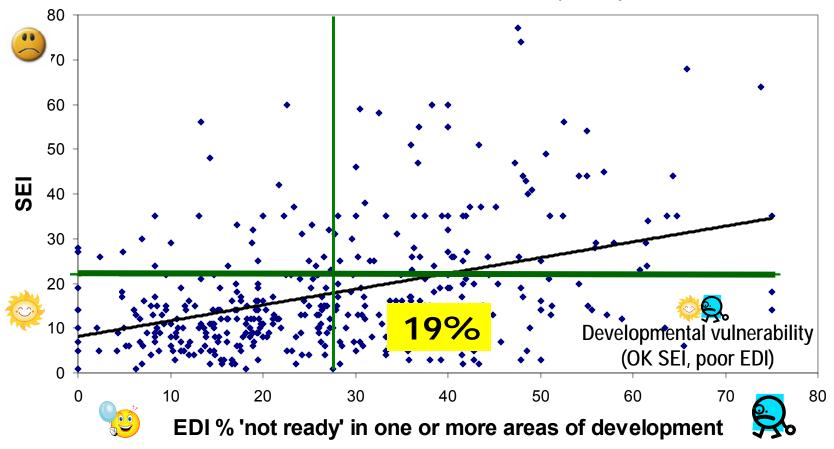




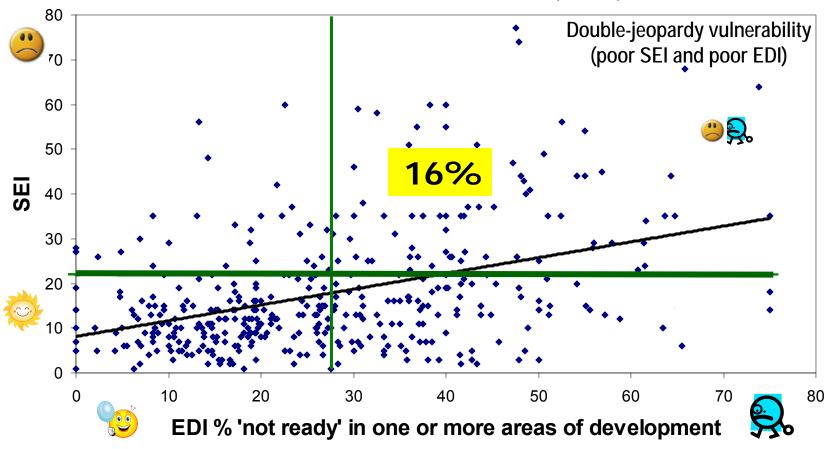




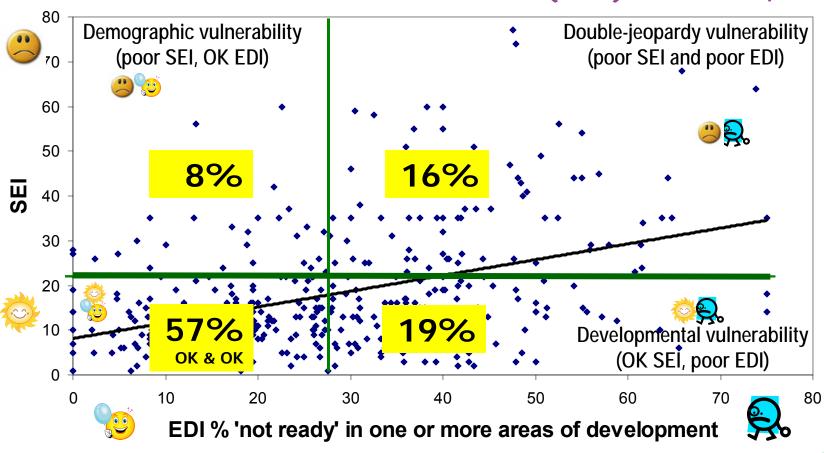




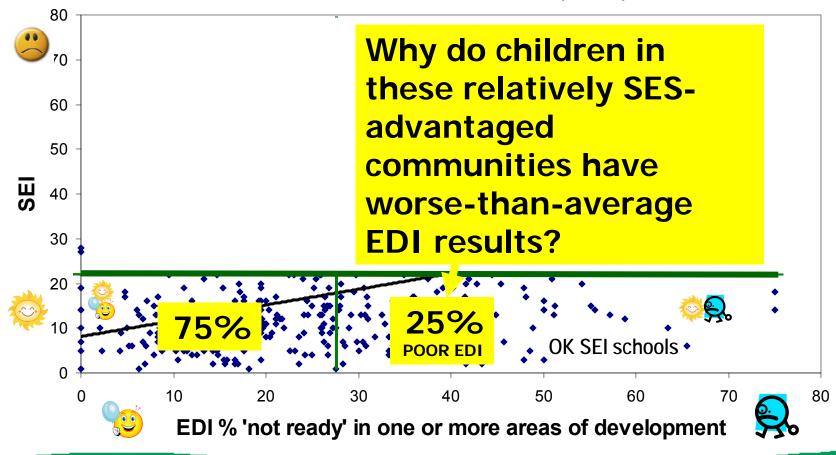




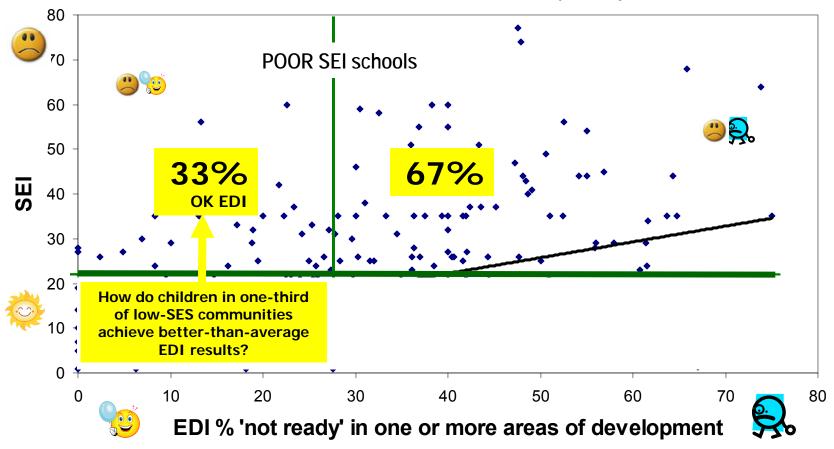




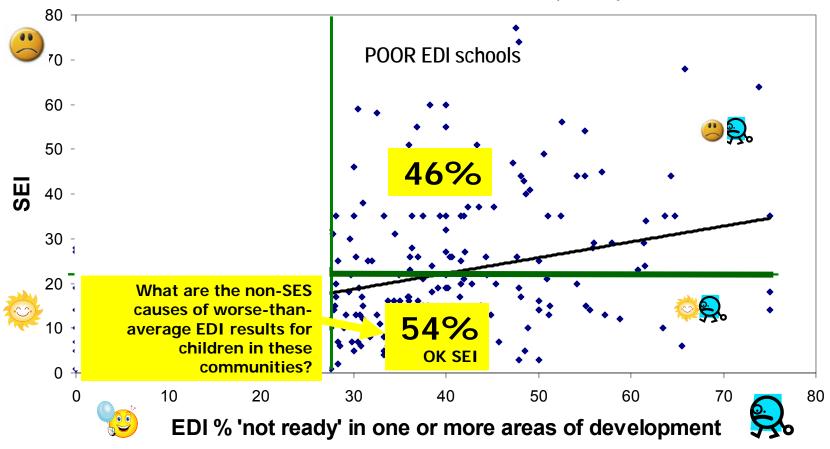




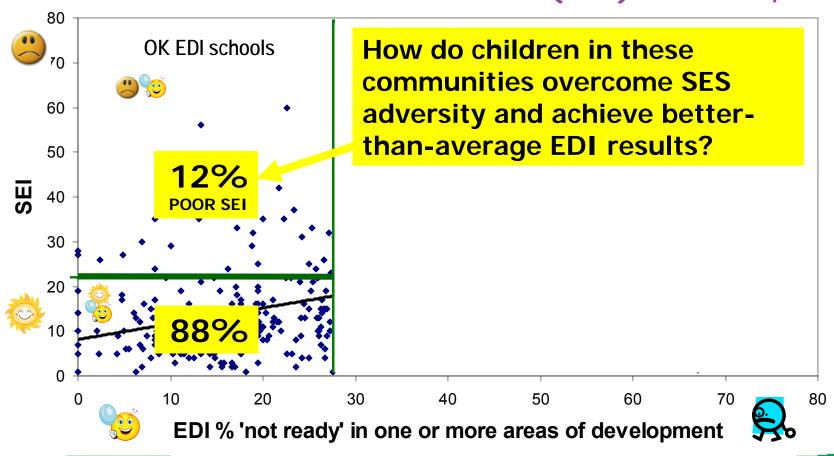






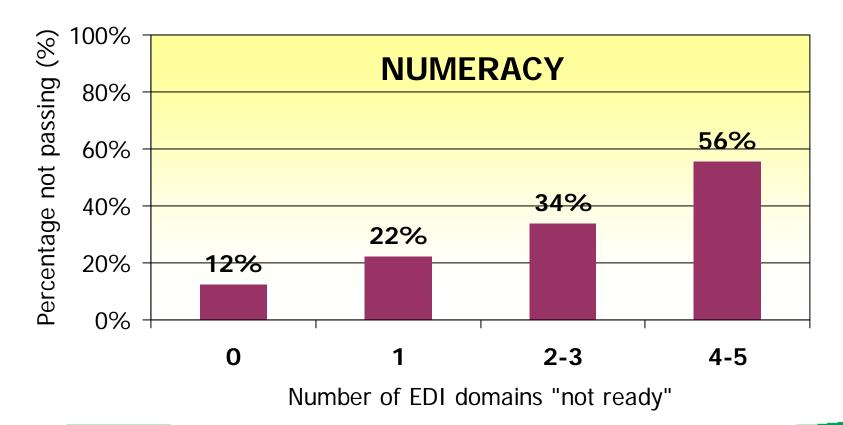




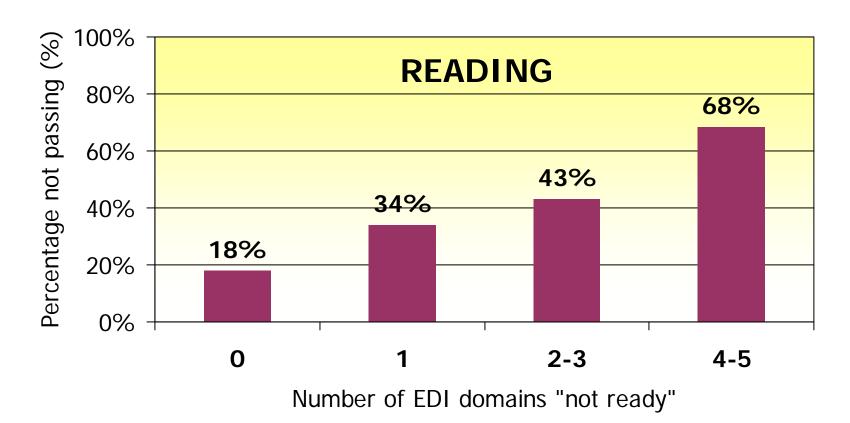




Predictive Validity of the EDI: "Not Ready" on the EDI (2000-2001) and Grade 4 Foundational Skills Assessments (FSAs) in British Columbia, 2004-2005

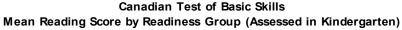


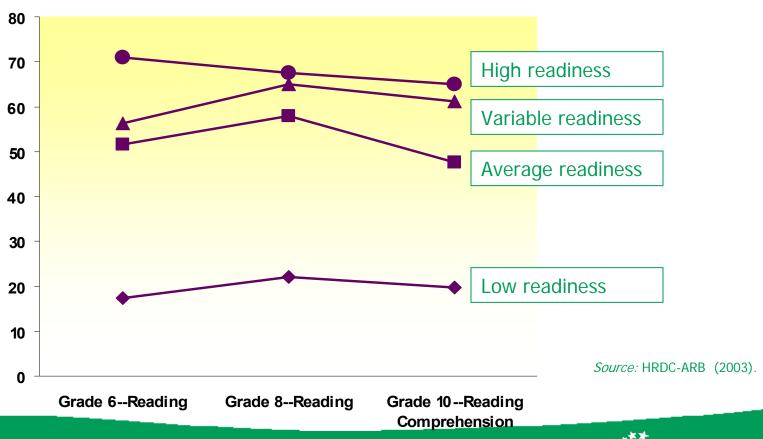
Predictive Validity of the EDI: "Not Ready" on the EDI (2000-2001) and Grade 4 Foundational Skills Assessments (FSAs) in British Columbia, 2004-2005





Early Differences in Readiness at School Entry Persist Through to Grade 10



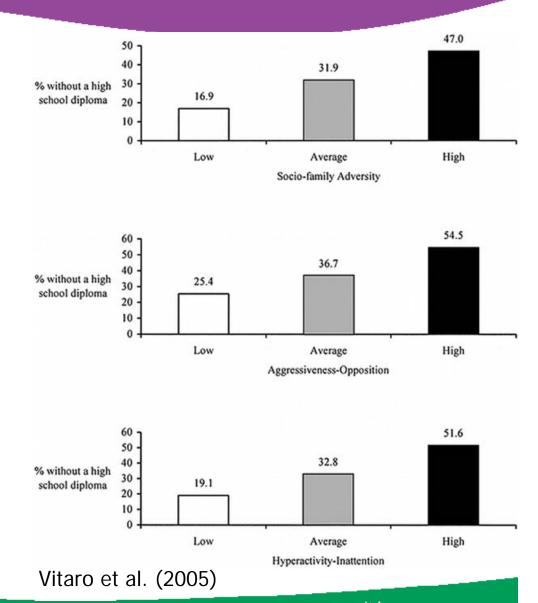


National Child Day Forum 2010 - Pre-Conference Seminar: Moving Child Health Data into Practice November 15, 2010 - Winnipeg, Manitoba



Predicting High School Graduation in Kindergarten

- Children's aggression and attention/ hyperactivity problems in Kindergarten (using items similar to those in the EDI) are each associated with 2 to 2.5 times the risk of not completing high school
- This is similar to the magnitude of risk associated with family socioeconomic adversity







UPDATE

New Longitudinal Research

Readiness at school entry and later achievement:

- Early math skills
- Early reading skills
- Early attention skills

(Duncan et al., 2007 – 6 longitudinal data sets; Grimm et al., 2010 – 3 data sets; Hooper et al., 2010 – 2 data sets; Pagani et al., 2010 – replication with QLSCD; Romano et al., 2010 – replication with NLSCY)

<u>New</u>:

- Early fine motor skills (Grissmer et al., 2010 3 data sets; Pagani et al., 2010)
- Early social and emotional behaviours (Grimm et al., 2010; Pagani et al., 2010; Romano et al., 2010)
- Early general knowledge (Grissmer et al., 2010)

