MANITOBA MARKETS

Hog Prices



February 28, 2023

Click here for definitions of how data is collected and calculated.

Exchange rates (Friday close)

1 US \$ = C \$1.3622

1 EURO = C \$1.4372

1 Yen = C \$0.00999

Data source: Bank of Canada

Click to view the interactive hog dashboards for current and historical charts.

Manitoba Weighted Average Carcass Prices (including premiums and discounts)

All In Weights C\$/100 kg

Week	Week ending date	2023	2022	Change from Previous Week	Change from Previous Year
5	2023-02-03	205.10	211.53	0.2%	-3.0%
6	2023-02-10	208.40	224.76	1.6%	-7.3%
7	2023-02-17	212.61	234.24	2.0%	-9.2%
8	2023-02-24	216.21	243.09	1.7%	-11.1%
	Four week average	210.58	228.40	-	-7.8%

Source: Manitoba major processors.

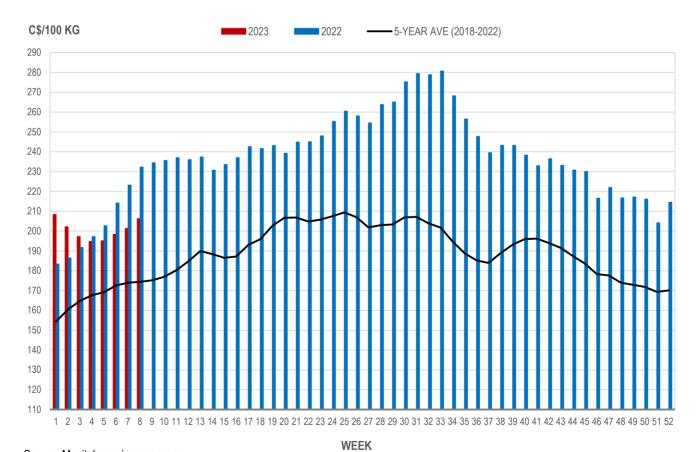


Index 100, C\$/100 kg

Week	Week ending date	2023	2022	Change from Previous Week	Change from Previous Year
5	2023-02-03	195.03	202.69	0.1%	-3.8%
6	2023-02-10	198.30	214.15	1.7%	-7.4%
7	2023-02-17	201.27	223.20	1.5%	-9.8%
8	2023-02-24	206.21	232.25	2.5%	-11.2%
	Four week average	200.20	218.07	-	-8.2%

Source: Manitoba major processors.

MANITOBA WEIGHTED AVERAGE INDEX 100 HOG PRICES WEEKLY



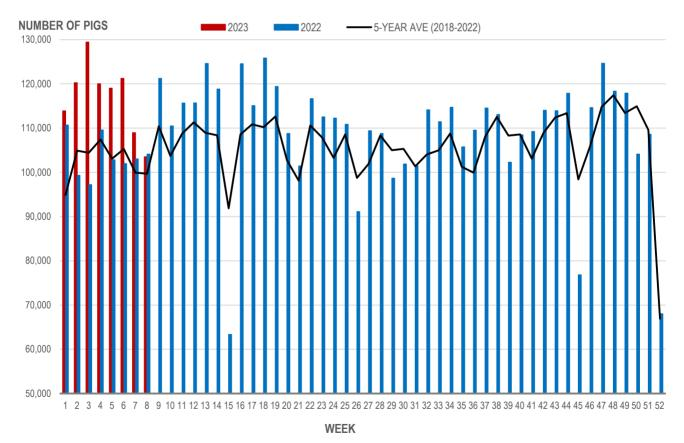
Source: Manitoba major processors

Number of Pigs Processed by Major Processors

Week	Week ending date	2023	2022	Change from Previous Week	Change from Previous Year
5	2023-02-03	119,042	102,826	-0.8%	15.8%
6	2023-02-10	121,230	101,975	1.8%	18.9%
7	2023-02-17	108,963	103,028	-10.1%	5.8%
8	2023-02-24	103,505	104,139	-5.0%	-0.6%
	Four week average	113,185	102,992	-	9.9%

Source: Manitoba major processors.

NUMBER OF PIGS PROCESSED BY MAJOR PROCESSORS WEEKLY



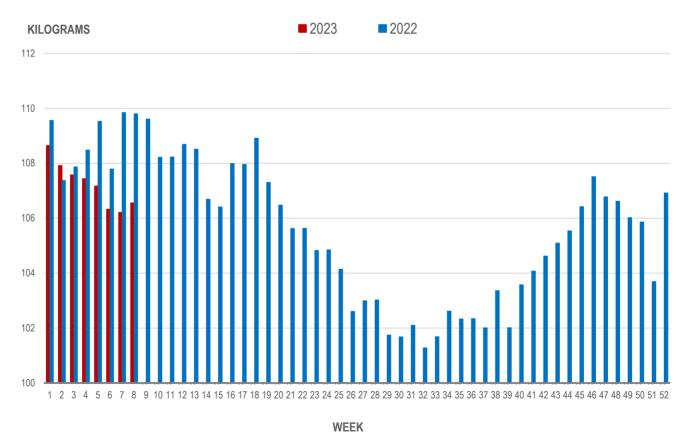
Source: Manitoba major processors

Average Weight of Hogs Processed by Major Processors, Kg

Week	Week ending date	2023	2022	Change from Previous Week	Change from Previous Year
5	2023-02-03	107.17	109.52	-0.3%	-2.2%
6	2023-02-10	106.33	107.79	-0.8%	-1.4%
7	2023-02-17	106.21	109.84	-0.1%	-3.3%
8	2023-02-24	106.56	109.80	0.3%	-3.0%
	Four week average	106.57	109.24	-	-2.4%

Source: Manitoba major processors.

AVERAGE WEIGHT OF HOGS PROCESSED BY MAJOR PROCESSORS WEEKLY



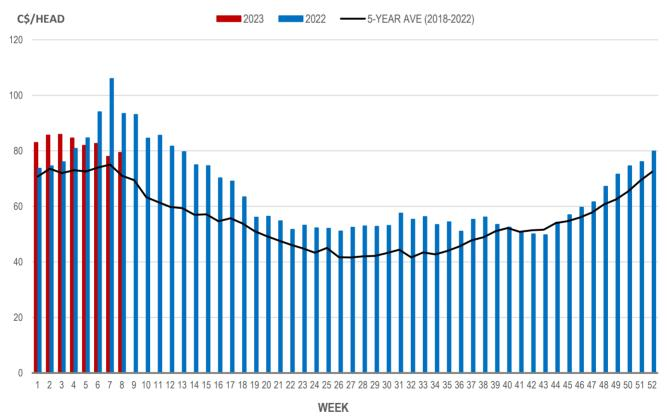
Source: Manitoba major processors

Weaning Pigs (U.S. Total Composite Weighted Average Price per Head)

	Formula and Cash Low, US\$/Head	Formula and Cash High, US\$/Head	Wtd Avg Price, US\$/Head	Wtd Avg Price, C\$/Head
Early Weaned (10-12 lb)	44.00	72.00	58.30	79.42
Feeder Pigs (40 lb)	80.00	88.00	86.38	117.67

Source: USDA, AMS

EARLY WEANED PIGS (U.S. TOTAL COMPOSITE WEIGHTED AVERAGE PRICE PER HEAD) WEEKLY



Source: USDA, AMS

Contact us

Go to manitoba.ca/agriculture and click on Markets and Statistics
Email us at industryintelligence@gov.mb.ca
Follow us on Twitter @MBGovAg