MANITOBA MARKETS Hog Prices



July 4, 2023

Click here for definitions of how data is collected and calculated.

Exchange rates (Friday close) 1 US \$ = C \$1.3240

1 EURO = C \$1.4445

1 Yen = C \$0.00917

Data source: Bank of Canada

Click to view the interactive hog dashboards for current and historical charts.

Manitoba Weighted Average Carcass Prices (including premiums and discounts)

All In Weights C\$/100 kg

Week	Week ending date	2023	2022	Change from Previous Week	Change from Previous Year
23	2023-06-09	226.53	260.21	1.6%	-12.9%
24	2023-06-16	231.27	267.68	2.1%	-13.6%
25	2023-06-23	236.63	272.99	2.3%	-13.3%
26	2023-06-30	243.08	270.95	2.7%	-10.3%
	Four week average	234.38	267.96	-	-12.5%

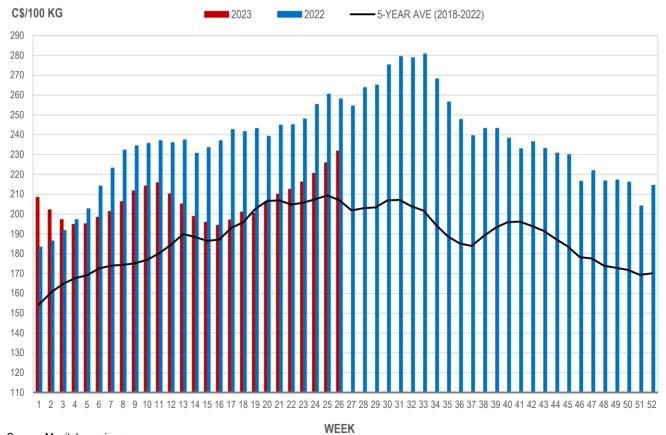
Source: Manitoba major processors.



Index 100, C\$/100 kg

Week	Week ending date	2023	2022	Change from Previous Week	Change from Previous Year
23	2023-06-09	216.21	248.02	1.8%	-12.8%
24	2023-06-16	220.50	255.28	2.0%	-13.6%
25	2023-06-23	225.79	260.48	2.4%	-13.3%
26	2023-06-30	231.76	258.06	2.6%	-10.2%
	Four week average	223.57	255.46	-	-12.5%

Source: Manitoba major processors.



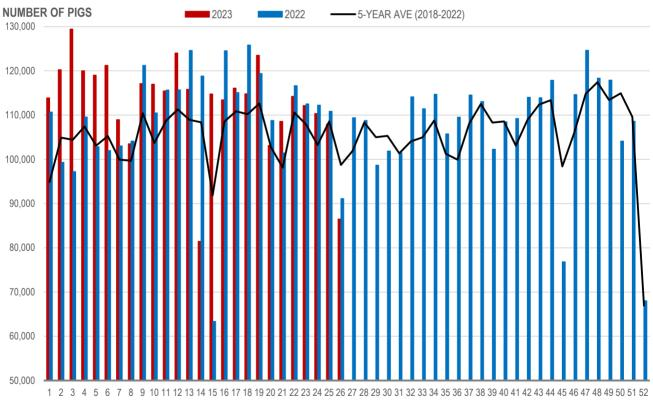
MANITOBA WEIGHTED AVERAGE INDEX 100 HOG PRICES WEEKLY

Source: Manitoba major processors

Week	Week ending date	2023	2022	Change from Previous Week	Change from Previous Year
23	2023-06-09	112,154	112,543	-1.8%	-0.3%
24	2023-06-16	110,359	112,273	-1.6%	-1.7%
25	2023-06-23	107,972	110,860	-2.2%	-2.6%
26	2023-06-30	86,493	91,130	-19.9%	-5.1%
	Four week average	104,245	106,702	-	-2.3%

Number of Pigs Processed by Major Processors

Source: Manitoba major processors.



NUMBER OF PIGS PROCESSED BY MAJOR PROCESSORS WEEKLY

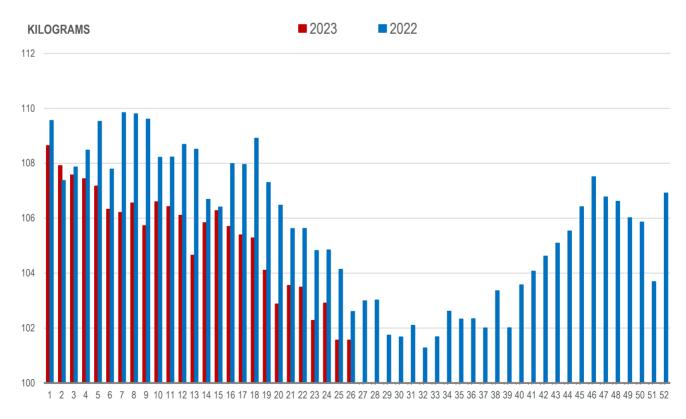
WEEK

Source: Manitoba major processors

Week	Week ending date	2023	2022	Change from Previous Week	Change from Previous Year
23	2023-06-09	102.28	104.82	-1.2%	-2.4%
24	2023-06-16	102.91	104.84	0.6%	-1.8%
25	2023-06-23	101.56	104.14	-1.3%	-2.5%
26	2023-06-30	101.56	102.60	0.0%	-1.0%
	Four week average	102.08	104.10	-	-1.9%

Average Weight of Hogs Processed by Major Processors, Kg

Source: Manitoba major processors.



AVERAGE WEIGHT OF HOGS PROCESSED BY MAJOR PROCESSORS WEEKLY

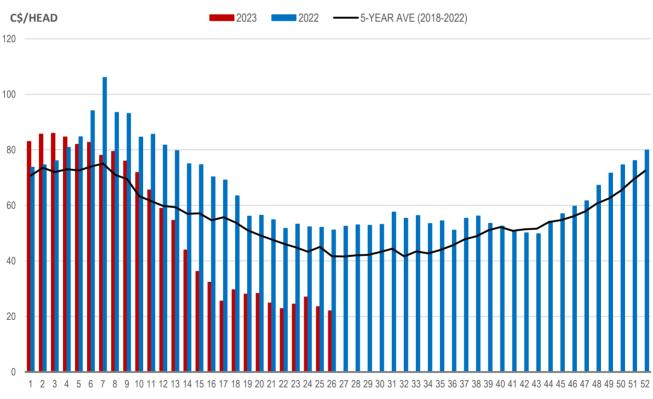
WEEK

Source: Manitoba major processors

Weaning Pigs (U.S. Total Composite Weighted Average Price per Head)

	Formula and Cash Low, US\$/Head	Formula and Cash High, US\$/Head	Wtd Avg Price, US\$/Head	Wtd Avg Price, C\$/Head
Early Weaned (10-12 lb)	4.00	50.25	16.61	21.99
Feeder Pigs (40 lb)	32.00	44.00	35.83	47.44
Source: USDA, AMS				

EARLY WEANED PIGS (U.S. TOTAL COMPOSITE WEIGHTED AVERAGE PRICE PER HEAD) WEEKLY



WEEK

Source: USDA, AMS

Contact us

Go to manitoba.ca/agriculture and click on Markets and Statistics Email us at industryintelligence@gov.mb.ca Follow us on Twitter @MBGovAg