#### **MANITOBA MARKETS**

# **Hog Prices**



August 22, 2023

Click here for definitions of how data is collected and calculated.

**Exchange rates (Friday close)** 

1 US \$ = C \$1.3552

1 EURO = C \$1.4733

1 Yen = C \$0.00933

**Data source: Bank of Canada** 

Click to view the interactive hog dashboards for current and historical charts.

Manitoba Weighted Average Carcass Prices (including premiums and discounts)

## All In Weights C\$/100 kg

 Week	Week ending date	2023	2022	Change from Previous Week	Change from Previous Year
30	2023-07-28	272.88	289.75	2.8%	-5.8%
31	2023-08-04	276.67	292.21	1.4%	-5.3%
32	2023-08-11	271.59	292.67	-1.8%	-7.2%
33	2023-08-18	268.75	294.89	-1.0%	-8.9%
	Four week average	272.47	292.38	-	-6.8%

Source: Manitoba major processors.

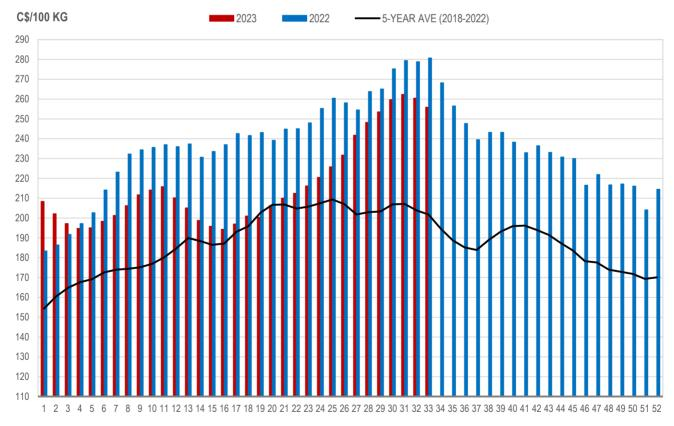


Index 100, C\$/100 kg

Week	Week ending date	2023	2022	Change from Previous Week	Change from Previous Year
30	2023-07-28	259.65	275.22	2.4%	-5.7%
31	2023-08-04	262.32	279.43	1.0%	-6.1%
32	2023-08-11	260.43	278.83	-0.7%	-6.6%
33	2023-08-18	255.90	280.70	-1.7%	-8.8%
	Four week average	259.58	278.55	-	-6.8%

Source: Manitoba major processors.

#### MANITOBA WEIGHTED AVERAGE INDEX 100 HOG PRICES WEEKLY



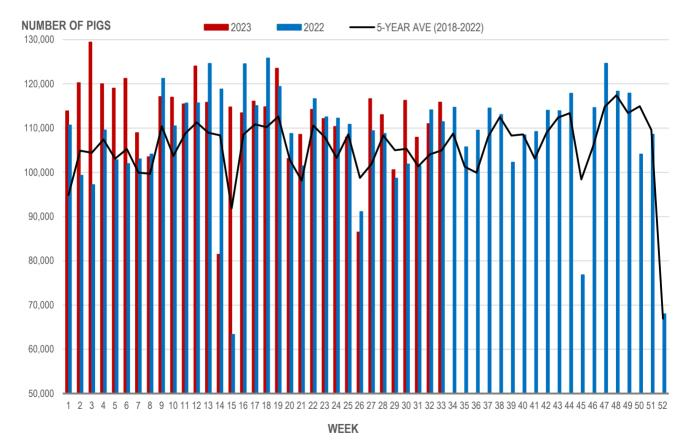
Source: Manitoba major processors

## **Number of Pigs Processed by Major Processors**

 Week	Week ending date	2023	2022	Change from Previous Week	Change from Previous Year
 30	2023-07-28	116,259	101,873	15.6%	14.1%
31	2023-08-04	107,925	101,472	-7.2%	6.4%
32	2023-08-11	111,014	114,119	2.9%	-2.7%
33	2023-08-18	115,879	111,453	4.4%	4.0%
	Four week average	112,769	107,229	-	5.2%

Source: Manitoba major processors.

#### NUMBER OF PIGS PROCESSED BY MAJOR PROCESSORS WEEKLY



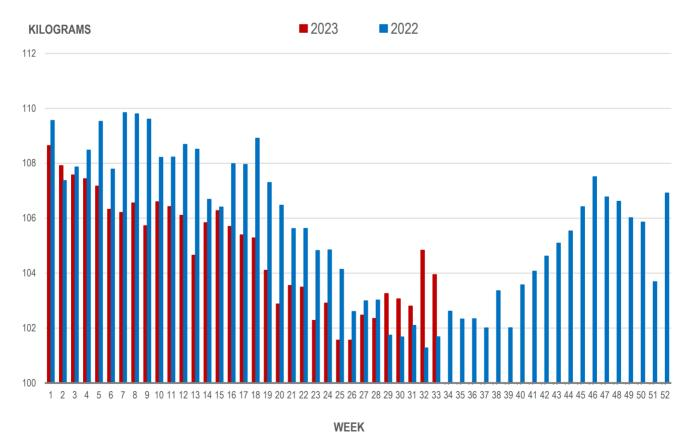
Source: Manitoba major processors

## Average Weight of Hogs Processed by Major Processors, Kg

Week	Week ending date	2023	2022	Change from Previous Week	Change from Previous Year
30	2023-07-28	103.06	101.68	-0.2%	1.4%
31	2023-08-04	102.80	102.10	-0.3%	0.7%
32	2023-08-11	104.83	101.28	2.0%	3.5%
33	2023-08-18	103.95	101.68	-0.8%	2.2%
	Four week average	103.66	101.68	-	1.9%

Source: Manitoba major processors.

#### AVERAGE WEIGHT OF HOGS PROCESSED BY MAJOR PROCESSORS WEEKLY



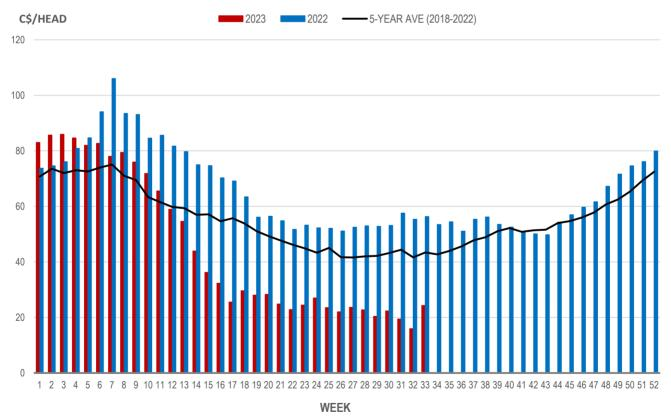
Source: Manitoba major processors

## Weaning Pigs (U.S. Total Composite Weighted Average Price per Head)

	Formula and Cash Low, US\$/Head	Formula and Cash High, US\$/Head	Wtd Avg Price, US\$/Head	Wtd Avg Price, C\$/Head
Early Weaned (10-12 lb)	5.00	50.48	17.94	24.31
Feeder Pigs (40 lb)	17.00	30.00	23.97	32.48

Source: USDA, AMS

# EARLY WEANED PIGS (U.S. TOTAL COMPOSITE WEIGHTED AVERAGE PRICE PER HEAD) WEEKLY



Source: USDA, AMS

#### Contact us

Go to manitoba.ca/agriculture and click on Markets and Statistics Email us at industryintelligence@gov.mb.ca Follow us on Twitter @MBGovAg