# MANITOBA MARKETS Hog Prices



September 19, 2023

Click here for definitions of how data is collected and calculated.

Exchange rates (Friday close) 1 US \$ = C \$1.3581

1 EURO = C \$1.4590

1 Yen = C \$0.00927

Data source: Bank of Canada

Click to view the interactive hog dashboards for current and historical charts.

Manitoba Weighted Average Carcass Prices (including premiums and discounts)

### All In Weights C\$/100 kg

Week	Week ending date	2023	2022	Change from Previous Week	Change from Previous Year
34	2023-08-25	259.41	281.82	-3.5%	-8.0%
35	2023-09-01	247.07	270.38	-4.8%	-8.6%
36	2023-09-08	235.95	258.10	-4.5%	-8.6%
37	2023-09-15	238.92	251.55	1.3%	-5.0%
	Four week average	245.34	265.46	-	-7.6%

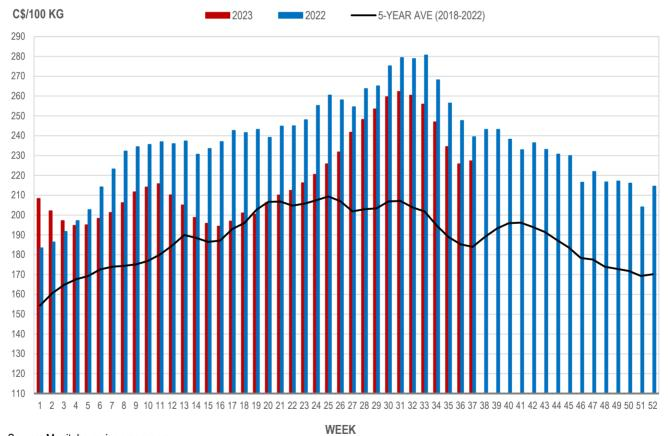
Source: Manitoba major processors.



# Index 100, C\$/100 kg

Week	Week ending date	2023	2022	Change from Previous Week	Change from Previous Year
34	2023-08-25	246.95	268.18	-3.5%	-7.9%
35	2023-09-01	234.53	256.46	-5.0%	-8.5%
36	2023-09-08	225.82	247.66	-3.7%	-8.8%
37	2023-09-15	227.32	239.48	0.7%	-5.1%
	Four week average	233.65	252.95	-	-7.6%

Source: Manitoba major processors.



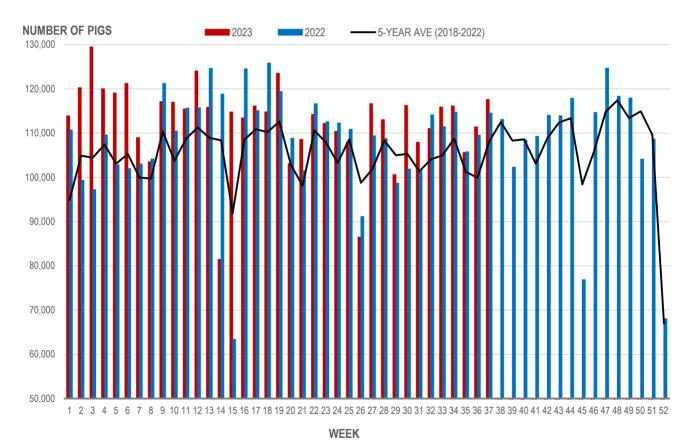
#### MANITOBA WEIGHTED AVERAGE INDEX 100 HOG PRICES WEEKLY

Source: Manitoba major processors

Week	Week ending date	2023	2022	Change from Previous Week	Change from Previous Year
34	2023-08-25	116,117	114,709	0.2%	1.2%
35	2023-09-01	105,619	105,750	-9.0%	-0.1%
36	2023-09-08	111,389	109,521	5.5%	1.7%
37	2023-09-15	117,603	114,536	5.6%	2.7%
	Four week average	112,682	111,129	-	1.4%

# Number of Pigs Processed by Major Processors

Source: Manitoba major processors.



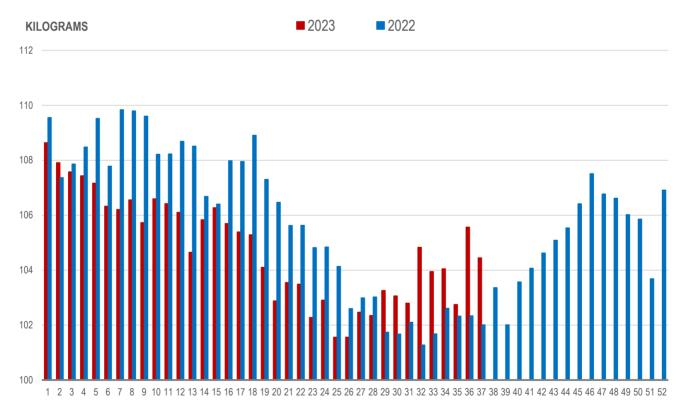
#### NUMBER OF PIGS PROCESSED BY MAJOR PROCESSORS WEEKLY

Source: Manitoba major processors

Week	Week ending date	2023	2022	Change from Previous Week	Change from Previous Year
34	2023-08-25	104.05	102.62	0.1%	1.4%
35	2023-09-01	102.75	102.33	-1.3%	0.4%
36	2023-09-08	105.57	102.34	2.7%	3.2%
37	2023-09-15	104.45	102.01	-1.1%	2.4%
	Four week average	104.20	102.32	-	1.8%

# Average Weight of Hogs Processed by Major Processors, Kg

Source: Manitoba major processors.



#### AVERAGE WEIGHT OF HOGS PROCESSED BY MAJOR PROCESSORS WEEKLY

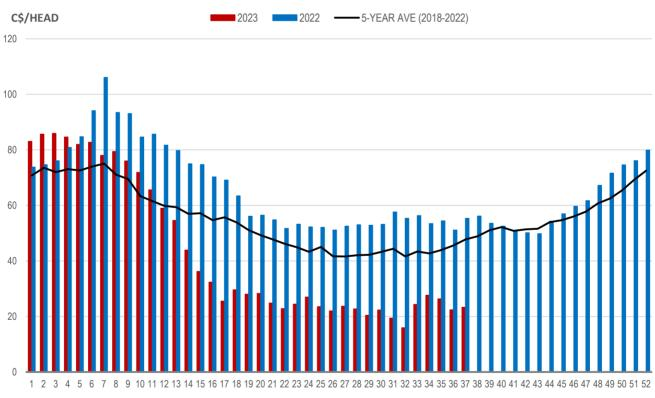
WEEK

Source: Manitoba major processors

## Weaning Pigs (U.S. Total Composite Weighted Average Price per Head)

	Formula and Cash Low, US\$/Head	Formula and Cash High, US\$/Head	Wtd Avg Price, US\$/Head	Wtd Avg Price, C\$/Head
Early Weaned (10-12 lb)	6.00	30.50	17.17	23.32
Feeder Pigs (40 lb)	29.00	47.00	37.76	51.28
Source: USDA, AMS				

EARLY WEANED PIGS (U.S. TOTAL COMPOSITE WEIGHTED AVERAGE PRICE PER HEAD) WEEKLY



WEEK

Source: USDA, AMS

**Contact us** 

Go to manitoba.ca/agriculture and click on Markets and Statistics Email us at industryintelligence@gov.mb.ca Follow us on Twitter @MBGovAg