MANITOBA MARKETS Hog Prices



December 26, 2023

Click here for definitions of how data is collected and calculated.

Exchange rates (Friday close) 1 US \$ = C \$1.3258

1 EURO = C \$1.4615

1 Yen = C \$0.00932

Data source: Bank of Canada

Click to view the interactive hog dashboards for current and historical charts.

Manitoba Weighted Average Carcass Prices (including premiums and discounts)

All In Weights C\$/100 kg

Week	Week ending date	2023	2022	Change from Previous Week	Change from Previous Year
48	2023-12-01	204.96	227.57	-2.4%	-9.9%
49	2023-12-08	201.58	228.19	-1.6%	-11.7%
50	2023-12-15	199.13	226.94	-1.2%	-12.3%
51	2023-12-22	193.91	215.39	-2.6%	-10.0%
	Four week average	199.90	224.53	-	-11.0%

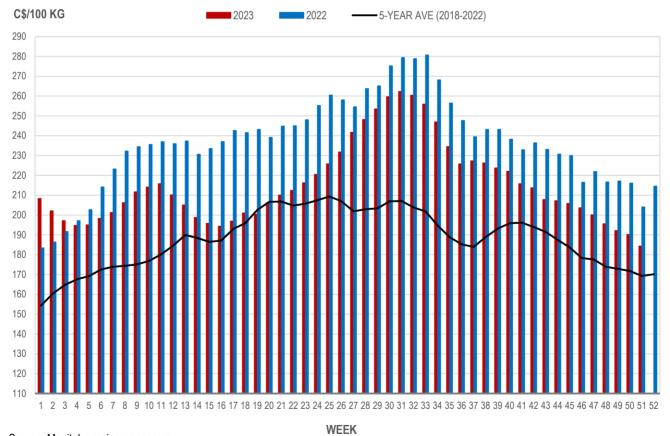
Source: Manitoba major processors.



Index 100, C\$/100 kg

Week	Week ending date	2023	2022	Change from Previous Week	Change from Previous Year
48	2023-12-01	195.57	216.69	-2.3%	-9.7%
49	2023-12-08	192.17	217.17	-1.7%	-11.5%
50	2023-12-15	190.17	216.07	-1.0%	-12.0%
51	2023-12-22	184.37	204.10	-3.0%	-9.7%
	Four week average	190.57	213.51	-	-10.7%

Source: Manitoba major processors.



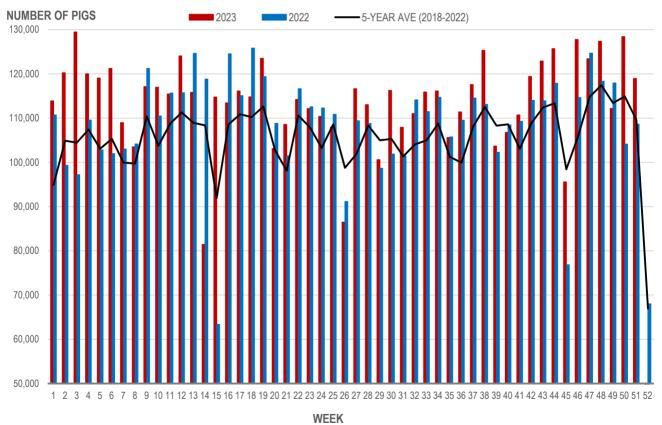
MANITOBA WEIGHTED AVERAGE INDEX 100 HOG PRICES WEEKLY

Source: Manitoba major processors

Week	Week ending date	2023	2022	Change from Previous Week	Change from Previous Year
48	2023-12-01	127,362	118,335	3.2%	7.6%
49	2023-12-08	112,173	117,915	-11.9%	-4.9%
50	2023-12-15	128,428	104,111	14.5%	23.4%
51	2023-12-22	118,950	108,627	-7.4%	9.5%
	Four week average	121,728	112,247	-	8.4%

Number of Pigs Processed by Major Processors

Source: Manitoba major processors.



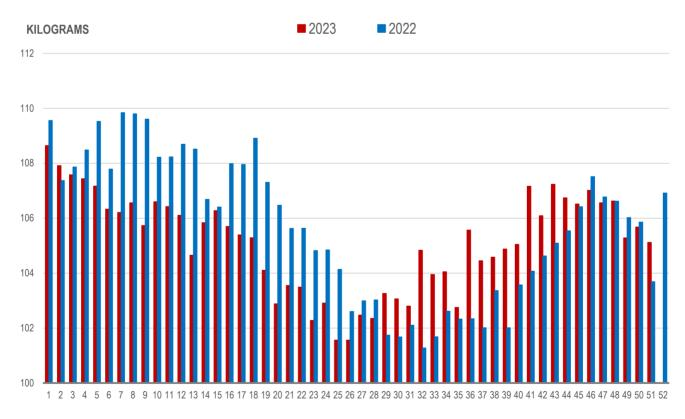
NUMBER OF PIGS PROCESSED BY MAJOR PROCESSORS WEEKLY

Source: Manitoba major processors

Week	Week ending date	2023	2022	Change from Previous Week	Change from Previous Year
48	2023-12-01	106.62	106.62	0.1%	0.0%
49	2023-12-08	105.28	106.02	-1.3%	-0.7%
50	2023-12-15	105.68	105.86	0.4%	-0.2%
51	2023-12-22	105.12	103.69	-0.5%	1.4%
	Four week average	105.67	105.55	-	0.1%

Average Weight of Hogs Processed by Major Processors, Kg

Source: Manitoba major processors.



AVERAGE WEIGHT OF HOGS PROCESSED BY MAJOR PROCESSORS WEEKLY

WEEK

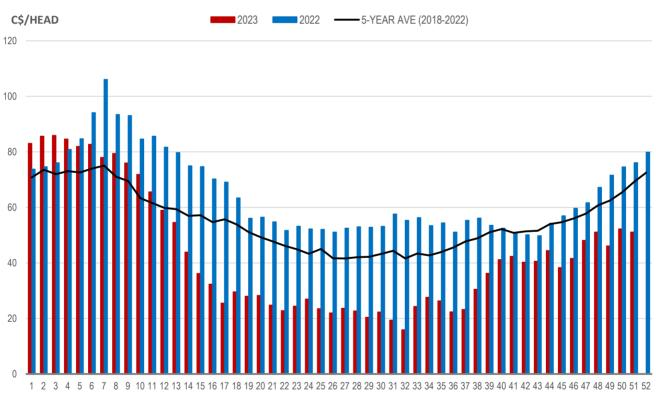
Source: Manitoba major processors

Weaning Pigs (U.S. Total Composite Weighted Average Price per Head)

	Formula and Cash Low, US\$/Head	Formula and Cash High, US\$/Head	Wtd Avg Price, US\$/Head	Wtd Avg Price, C\$/Head
Early Weaned (10-12 lb)	20.00	63.07	38.53	51.08
Feeder Pigs (40 lb)	44.00	52.00	48.79	64.69
Source: USDA, AMS				

EARLY WEANED PIGS (U.S. TOTAL COMPOSITE WEIGHTED AVERAGE PRICE PER HEAD)





WEEK

Source: USDA, AMS

Contact us

Go to manitoba.ca/agriculture and click on Markets and Statistics Email us at industryintelligence@gov.mb.ca Follow us on Twitter @MBGovAg