MANITOBA MARKETS Hog Prices



February 20, 2024

Click here for definitions of how data is collected and calculated.

Exchange rates (Friday close) 1 US \$ = C \$1.3484

1 EURO = C \$1.4521

1 Yen = C \$0.00897

Data source: Bank of Canada

Click to view the interactive hog dashboards for current and historical charts.

Manitoba Weighted Average Carcass Prices (including premiums and discounts)

All In Weights C\$/100 kg

Week	Week ending date	2024	2023	Change from Previous Week	Change from Previous Year
4	2024-01-26	204.47	204.73	1.8%	-0.1%
5	2024-02-02	204.34	205.10	-0.1%	-0.4%
6	2024-02-09	207.08	208.40	1.3%	-0.6%
7	2024-02-16	208.23	212.61	0.6%	-2.1%
	Four week average	206.03	207.71	-	-0.8%

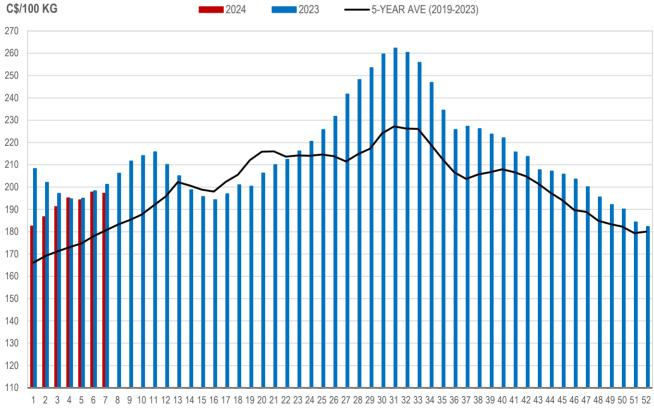
Source: Manitoba major processors.



Index 100, C\$/100 kg

Week	Week ending date	2024	2023	Change from Previous Week	Change from Previous Year
4	2024-01-26	195.14	194.77	2.0%	0.2%
5	2024-02-02	194.26	195.03	-0.5%	-0.4%
6	2024-02-09	197.81	198.30	1.8%	-0.2%
7	2024-02-16	197.23	201.27	-0.3%	-2.0%
	Four week average	196.11	197.34	-	-0.6%

Source: Manitoba major processors.

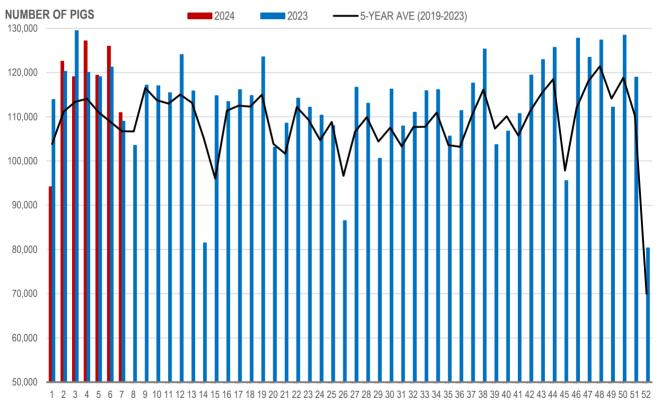


MANITOBA WEIGHTED AVERAGE INDEX 100 HOG PRICES WEEKLY

Source: Manitoba major processors

Week	Week ending date	2024	2023	Change from Previous Week	Change from Previous Year
4	2024-01-26	127,153	120,015	6.8%	5.9%
5	2024-02-02	119,388	119,042	-6.1%	0.3%
6	2024-02-09	125,964	121,230	5.5%	3.9%
7	2024-02-16	110,924	108,963	-11.9%	1.8%
	Four week average	120,857	117,313	-	3.0%

Source: Manitoba major processors.



NUMBER OF PIGS PROCESSED BY MAJOR PROCESSORS WEEKLY

WEEK

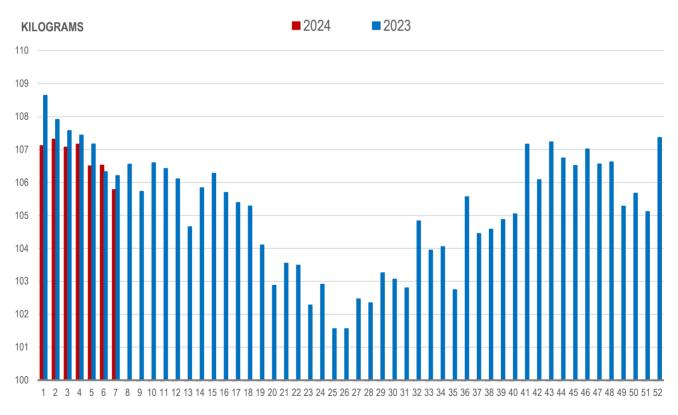
Source: Manitoba major processors

Week	Week ending date	2024	2023	Change from Previous Week	Change from Previous Year
4	2024-01-26	107.16	107.44	0.1%	-0.3%
5	2024-02-02	106.50	107.17	-0.6%	-0.6%
6	2024-02-09	106.52	106.33	0.0%	0.2%
7	2024-02-16	105.78	106.21	-0.7%	-0.4%
	Four week average	106.49	106.79	-	-0.3%

Average Weight of Hogs Processed by Major Processors, Kg

Source: Manitoba major processors.

AVERAGE WEIGHT OF HOGS PROCESSED BY MAJOR PROCESSORS WEEKLY



WEEK

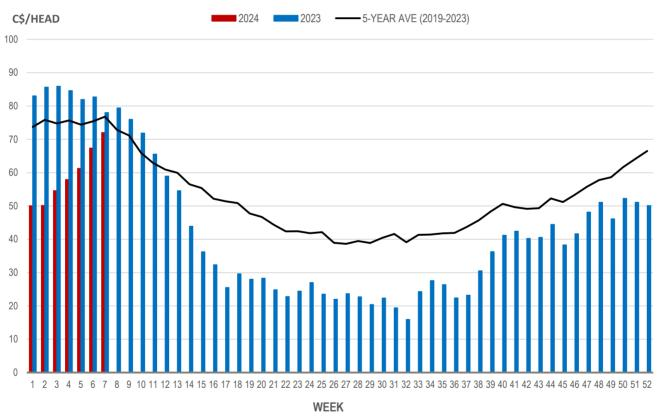
Source: Manitoba major processors

Weaning Pigs (U.S. Total Composite Weighted Average Price per Head)

	Formula and Cash Low, US\$/Head	Formula and Cash High, US\$/Head	Wtd Avg Price, US\$/Head	Wtd Avg Price, C\$/Head
Early Weaned (10-12 lb)	43.00	65.50	53.40	72.00
Feeder Pigs (40 lb)	65.00	80.00	74.31	100.20

Source: USDA, AMS

EARLY WEANED PIGS (U.S. TOTAL COMPOSITE WEIGHTED AVERAGE PRICE PER HEAD) WEEKLY



Source: USDA, AMS

Contact us

Go to manitoba.ca/agriculture and click on Markets and Statistics Email us at industryintelligence@gov.mb.ca Follow us on Twitter @MBGovAg