



Manitoba's Economy

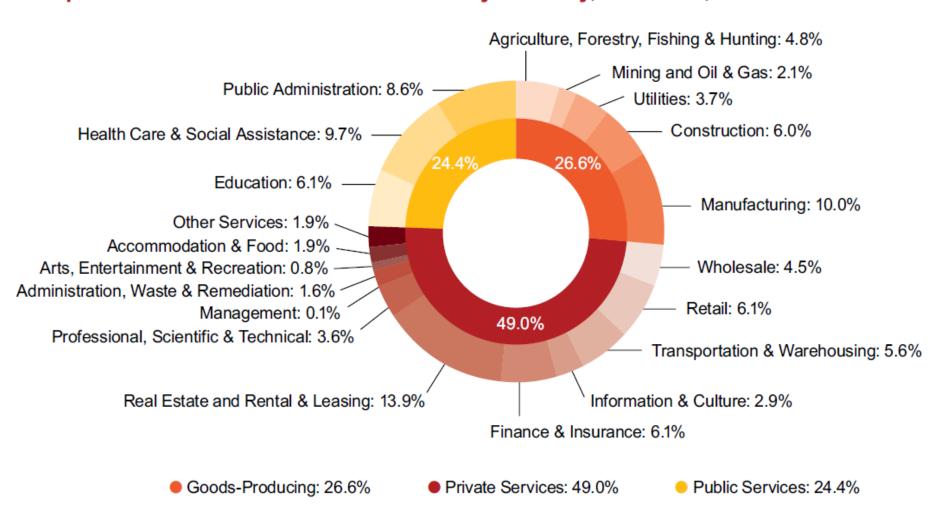


- Growing province with a stable, diversified economy
- Highly diversified with major presence in manufacturing, construction, finance and insurance, transportation and warehousing, agriculture
- Balanced export market: 48.5% international, 51.5% inter provincial
- Broader foreign markets: increasing exposure to growing global markets
 - 28% of exports going to non-U.S. markets (Canada 23%)
- Growth in capital investment
- Strong demographic and labour market fundamentals
- Various indicators of net worth point to a healthy household balance sheet

Diversified Economy



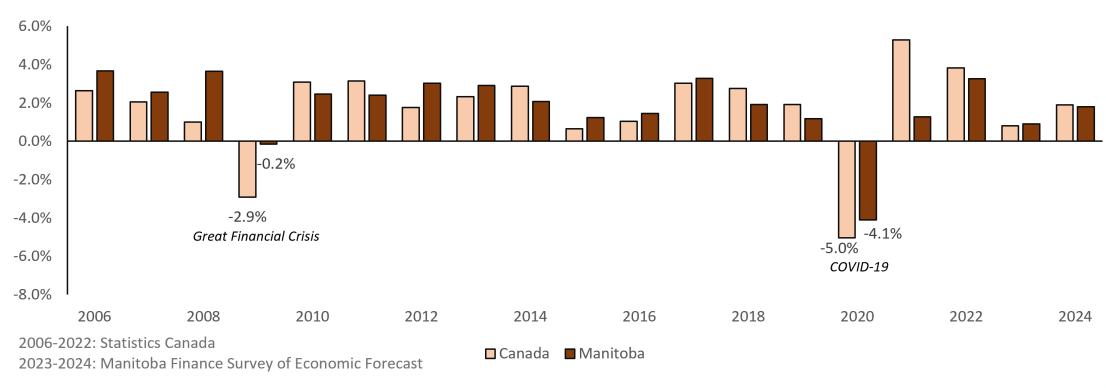
Composition of Gross Domestic Product by Industry, Manitoba, 2022



Stable Economy



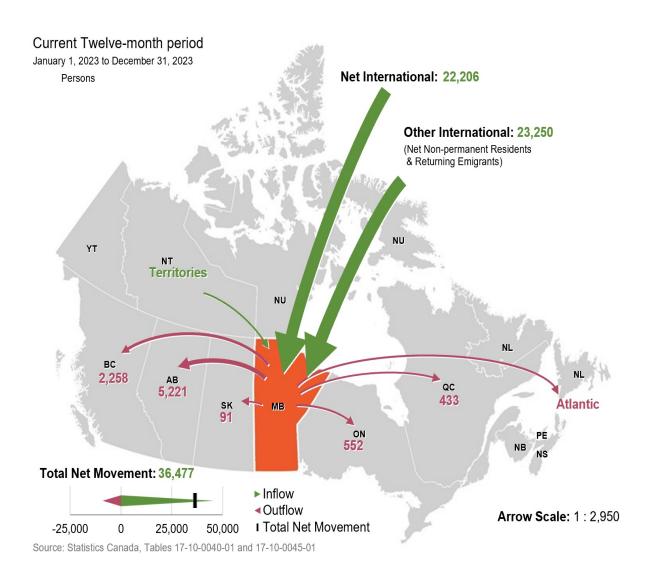




Manitoba's economy fares better under global economic downturns

Demographics and Labour





- Immigration is an economic driver that can be used to fill labour market needs that cannot be filled domestically
- Labour shortages have been identified in Manitoba, across sectors, and within businesses of all sizes
- Manitoba has the highest potential labour market entrants (aged 15 to 24) vs. potential retirees (aged 55 to 64). For every Manitoban aged 55 to 64, there are 1.16 individuals aged 15 to 24. Manitoba is replacing all our potential retiree with new entrants

The Manitoba Provincial Nominee Program (MPNP) is critical to supporting Manitoba's employers, communities and regional labour markets

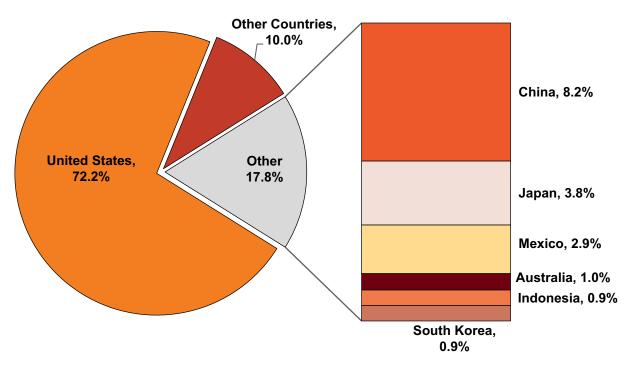
To enhance skills and to retain workers, Manitoba is making significant investments in advanced education. These investments are supporting the labour market over the longer-term

Exports and Foreign Markets



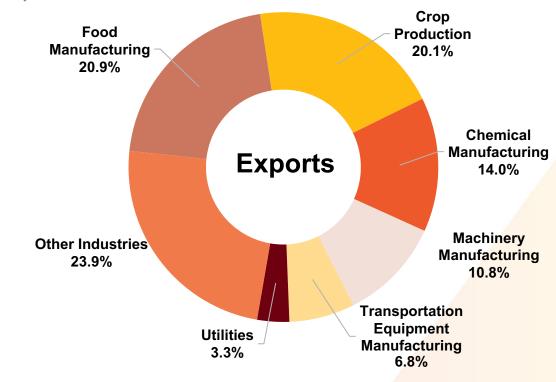
Manitoba exports by selected countries, share (%)

January to December 2023



Manitoba exports by industry, share (%)

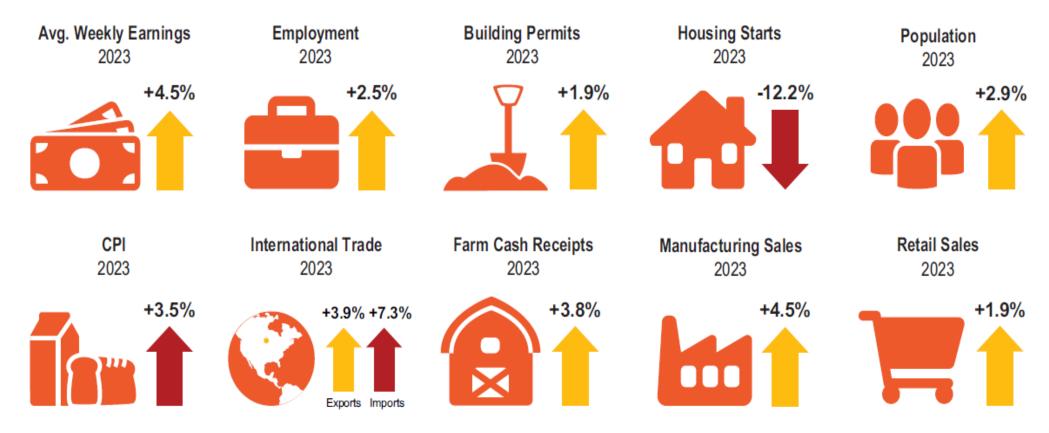
January to December 2023



Economic Indicators



Manitoba Economic Indicators, 2023 Growth



Source: Statistics Canada

Economic Outlook



	2024F	2025F		
Gross Domestic Product				
Real	0.6	1.9		
Nominal	2.9	3.1		
Consumer Price Index	2.5	1.9		
Employment	1.2	1.5		
Unemployment Rate (%)	5.7	5.7		
Population	2.6	2.0		
Per cent change unless otherwise noted Source: Manitoba Finance Survey of Economic Forecasts				

- Private sector forecasts real GDP to expand by 0.6% in 2024 and 1.9% in 2025
- **Nominal GDP** is projected to grow 2.9% in 2024 and 3.1% in 2025
- Consumer Price Index inflation is expected to be 2.5% in 2024 and decrease to 1.9% in 2025
- Employment growth expected to moderate in 2024 to 1.2% and increase to 1.5% in 2025
- Unemployment rate expected to rise slightly to 5.7% in 2024 and remain at that level in 2025

Budget 2024 – Government Priorities



Rebuilding Health Care

- Targeted investments in health care, including a plan to hire 1,000 new health care workers
- Increase bed capacity and reduce ER wait times, increase critical care capacity
- Access to cutting-edge cancer drugs, companion testing to better match cancer drugs with specific oncology patients
- Provide more direct hours of care for seniors in personal care homes, implement the new Safe and Healthy at Home program

Growing the Economy

- Capital investments in highways, other transportation and water-related infrastructure
- Funding to increase the number of apprenticeship training seats to help grow our skilled labour force

Lowering Costs for Families

- Extending the gas tax cut
- Rebate for new electric vehicles (EVs) and plug-in hybrids and rebate for used EVs and plug-in hybrids

Healthier Families and Safer Communities

- Doubling the pre-natal benefits
- Capital investments for construction, expansion and improvements in school properties
- Funding to establish a supervised consumption site, addiction treatment beds, and support harm reduction services

BUDGET 2024



SUMMARY BUDGET

For the	Fiscal	Year	Ending	March	31
---------	--------	------	---------------	-------	----

	2024/25 Budget	2023/24 Forecast*	2023/24 Budget
Revenue	23,337	21,476	22,377
Expense	24,133	23,473	22,740
Operating Surplus (Deficit)	(796)	(1,997)	(363)
Summary Net Debt	35,421	33,514	31,057
Net Debt to GDP	38.5%	37.5%	34.6%

^{*}As reported in the Third Quarter Fiscal Report on March 22, 2024

Budget 2024 forecasts a deficit of \$796 million for the fiscal year 2024/25

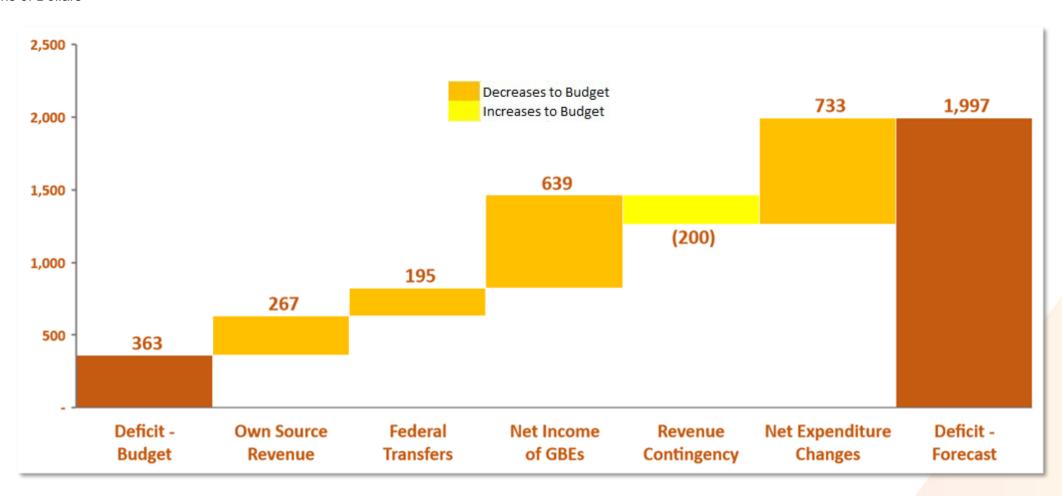
- Revenue growth is projected at \$960 M, or 4.3% (vs Budget 2023)
- Expenditures are projected to increase \$1,393 M, or 6.1% (vs Budget 2023)

2023/24 Third Quarter Report



Changes from Budget 2023

Millions of Dollars

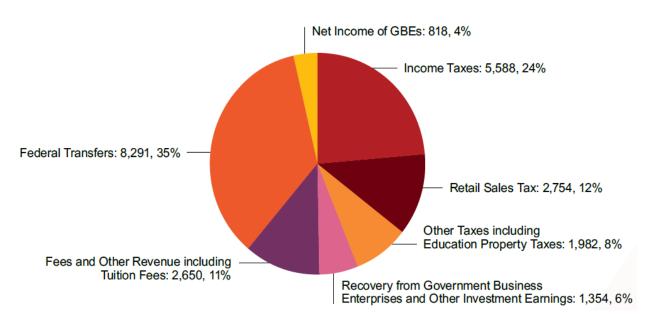


2024/25 Revenue & Expense



Revenue, 2024/25

Millions of Dollars and Per Cent

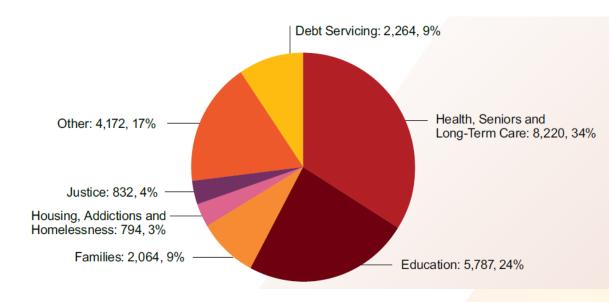


Total Revenue: \$23,437

Note: a revenue contingency of \$100-million used for fiscal planning reduces the projection to \$23,337

Expense, 2024/25

Millions of Dollars and Per Cent

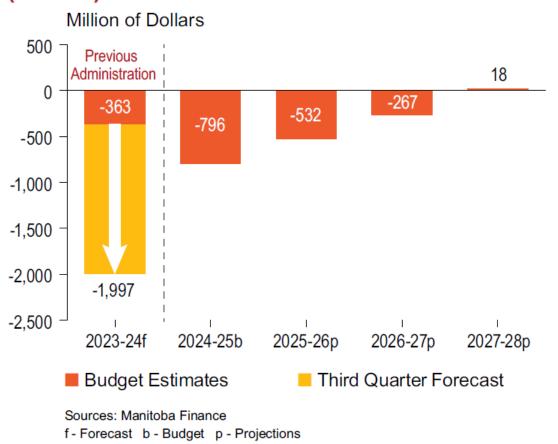


Total Expenses: \$24,133

Path to Balance



Manitoba Summary Operating Surplus (Deficit)

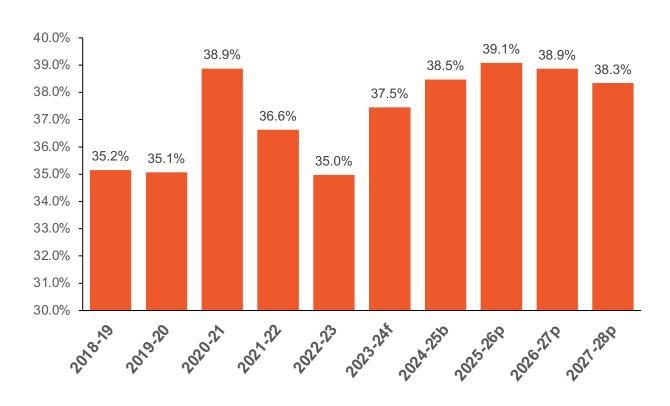


- Budget 2024 re-bases expenditures in health, providing a reasonable foundation for a credible path to balance for the government's single largest expenditures
- Forecasts for revenues and expenditures being approached prudently
- With inflation and interest rates expected to decline from current high levels, the economy is forecast to strengthen lifting revenue back to trend levels

Plan shows an improving fiscal situation from a \$532-million deficit in 2025/26 to a \$18-million surplus in 2027/28

Net Debt-to-GDP Ratio



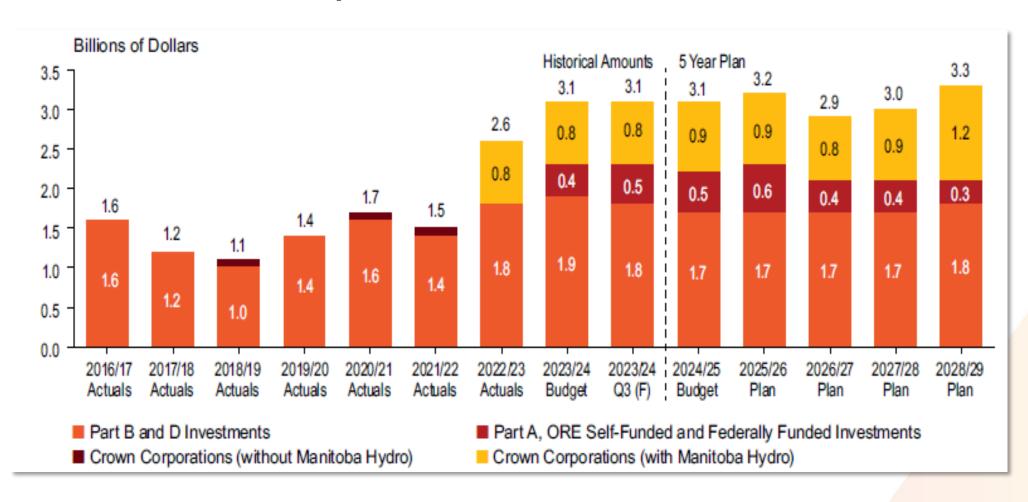


- Net Debt-to-GDP Ratio is expected to follow a downward trajectory after a peak in 2025/26
- Increasing demand for universally provided government services expected to impact the net debt ratio over the next two years
- Over the medium-term, several factors are expected to generate a downward trend in the net debt ratio

Strategic Infrastructure



Annual Capital Infrastructure Investments



Manitoba Hydro

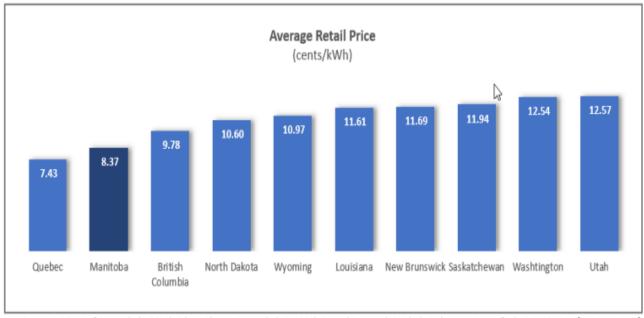


NORTH AMERICA'S CLEAN ENERGY LEADER

- Manitoba Hydro is a 100%-owned Crown Corporation of the Province of Manitoba
- Hydro's clean and renewable hydro power is an economic driver for the Province, providing affordable hydro-electric energy that can fuel sustainable low-carbon future
- 97.6% of electricity generation is hydro, 2.3% is wind and 0.1% is thermal
- Roughly 1/3 of the electricity generated is exported outside of Manitoba (U.S., Canada) under normal weather conditions
- Manitoba Hydro's current generation capacity is 6,180 MW, with an additional 4,415 MW more of potential generation identified
- Manitoba's clean electricity exports have reduced global emissions by approx. 7
 MtCO2e per year, the equivalent of removing 2.15 million cars off the road annually*

Manitoba Hydro currently has among the lowest average retail electricity rates

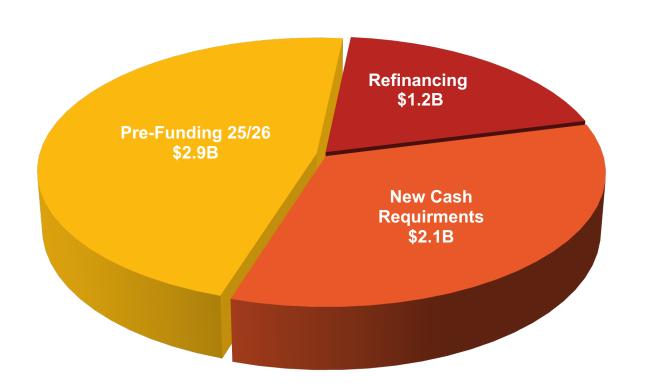
Ten Lowest Cost Provinces/States in North America



Source: US Dept of Energy (July, 2023), Edison Electric Survey (July 1, 2023), Annual Reports (2022/23). Exchange rate as of July 4, 2023: 1 US\$ = 1.3219 CDN\$.

Borrowing Requirements

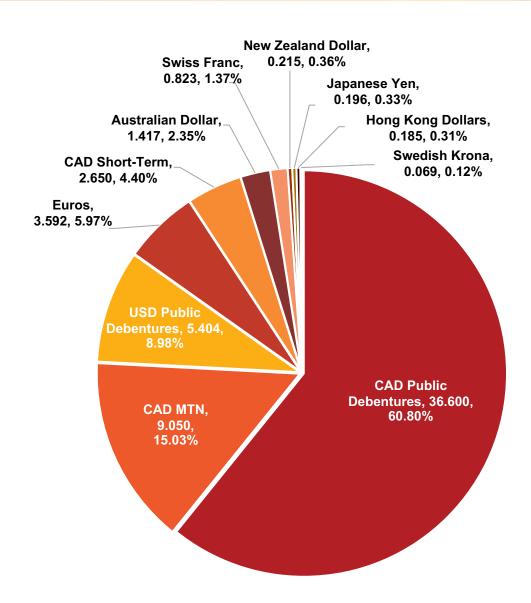




- Borrowing requirements for fiscal 2024/25 are forecasted to be \$6.2 billion
 - Refinancing \$3.8 billion
 - New Cash \$2.4 billion
- Includes 6-months of fiscal 2025/26 requirements (\$2.9 billion)
- Manitoba continues to maintain a strong liquidity position
- Planned funding through both domestic and international capital markets

Funding Sources





Short-Term Borrowing Program:

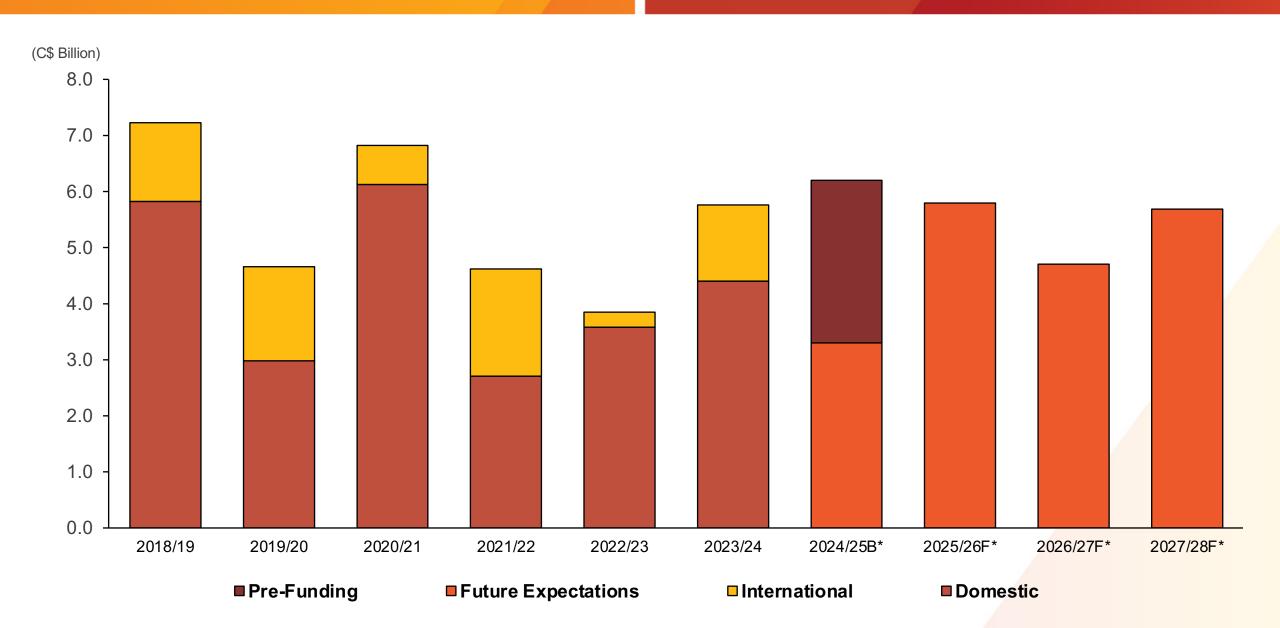
- Treasury Bill Program (\$200 million, 91-day auction weekly)
- Promissory Note Program

Long-Term Borrowing Program:

- Domestic Borrowing:
 - 10yr & 30yr Benchmarks
 - Medium Term Notes (MTN's)
- International Borrowing:
 - US Dollars SEC Registered
 - EMTN Programme
 - Australian Medium-Term Notes

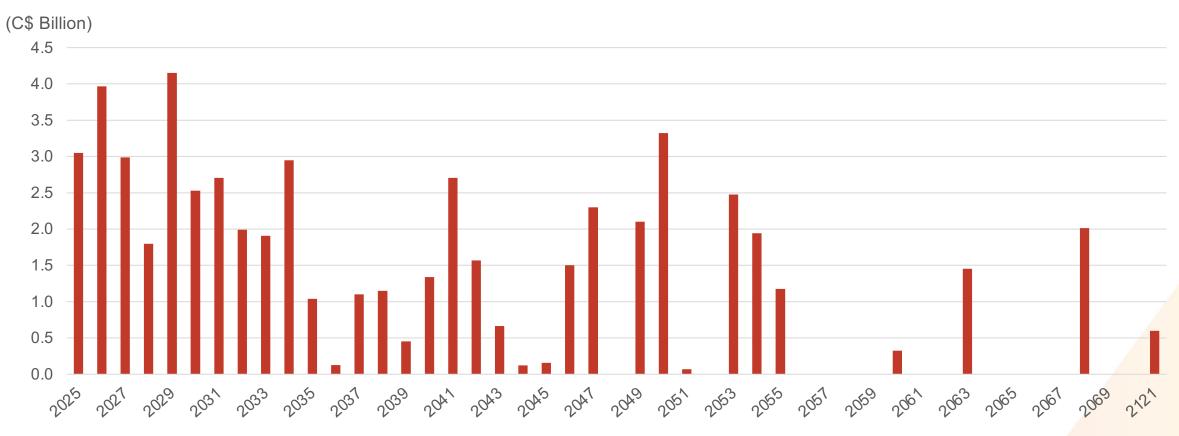
Medium-Term Borrowing





Debt Maturity Profile





^{*} Excludes short-term debt and other liabilities, and the incremental impact of future financing.

Manitoba conducts prudent debt management practices with the goal of achieving a stable level of debt maturity profile

Credit Ratings



Agency	Long-Term Date of Last Action	Short-Term	Trend	ESG Score
Moody's	Aa2 Friday, July 10, 2015	NR	Stable	CIS-2 Neutral to Low
Standard & Poor's	A+ Friday, July 21, 2017	A-1	Stable	-
DBRS Morningstar	A (High) Friday, October 11, 2013	R-1 (Middle)	Stable	ESG Assessment No Significant Impact on Credit Analysis



Thank You

For more information, please visit Manitoba.ca

Disclosure Statement

This presentation was compiled by the Manitoba Department of Finance, Treasury Division and Treasury Board Secretariat. The information in this presentation is for general information purposes only and does not constitute an offer to sell or a solicitation of offers to purchase securities. Certain forward-looking information or forward-looking statements have been included in this presentation for such general information purposes. These statements are based on the Province of Manitoba's current estimates or projections which the Province believes are reasonable. Such statements are not guarantees of future performance, and accordingly, you should not place undue reliance on them. Forward looking information or statements involve known and unknown risks, uncertainties and other factors which could cause the state of the Province's economy to differ materially from the forecasts and economic outlook expressed or implied by any forward-looking information or statements. Forward looking information or statements speak only as of the date they are made. Manitoba undertakes no obligation to update any forward-looking information in this presentation, when posted or released, was believed to be reliable as of its date, no warranty is made as to the accuracy or completeness of this document or the information it contains as of any other date than the date it was posted or released.