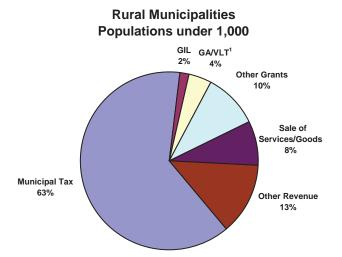
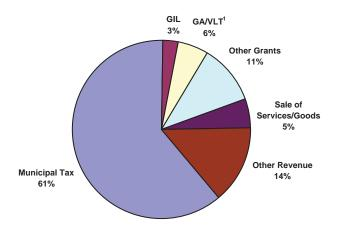
## 2006 MUNICIPAL REVENUES BY MAJOR SOURCE

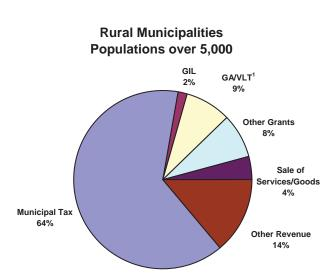


	Per Capita (\$)
Municipal Tax Grant in Lieu (GIL)	1,012 27
GA/VLT <sup>1</sup>	64
Other Grants (Prov./Fed.)	162
Sale of Services/Goods	128
Other Revenue	221
Total	1,614

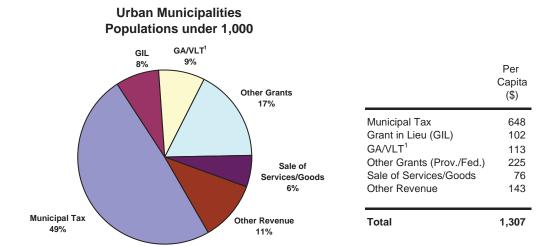
Rural Municipalities Populations 1,000 - 5,000



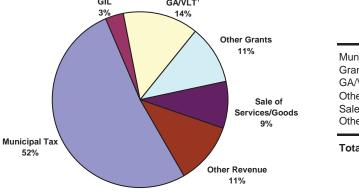
	Per Capita (\$)
Municipal Tax Grant in Lieu (GIL) GA/VLT <sup>1</sup> Other Grants (Prov./Fed.) Sale of Services/Goods Other Revenue	607 26 56 108 51 141
Total	989



	Per Capita (\$)
Municipal Tax Grant in Lieu (GIL) GA/VLT <sup>1</sup> Other Grants (Prov./Fed.) Sale of Services/Goods Other Revenue	469 12 61 59 31 102
Total	734

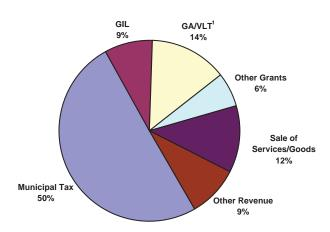


Urban Municipalities Populations 1,000 - 5,000

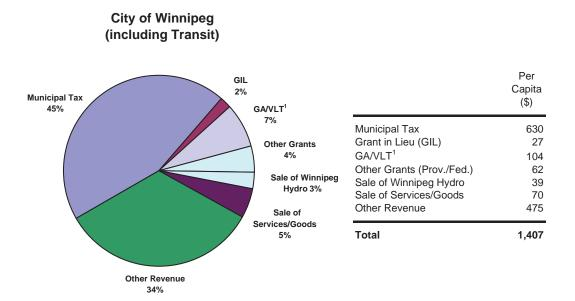


	Per Capita (\$)
Municipal Tax	626
Grant in Lieu (GIL)	41
GA/VLT <sup>1</sup>	161
Other Grants (Prov./Fed.)	131
Sale of Services/Goods	104
Other Revenue	137
Total	1,200

Urban Municipalities Populations over 5,000



	Per Capita (\$)
Municipal Tax Grant in Lieu (GIL) GA/VLT <sup>1</sup> Other Grants (Prov./Fed.) Sale of Services/Goods Other Revenue	601 106 166 73 140 111
Total	1,197



<sup>1</sup>Note: 2006 General Assistance (GA) payments were provided to all municipalities through a share of provincial income and fuel tax revenues from the Building Manitoba Fund.